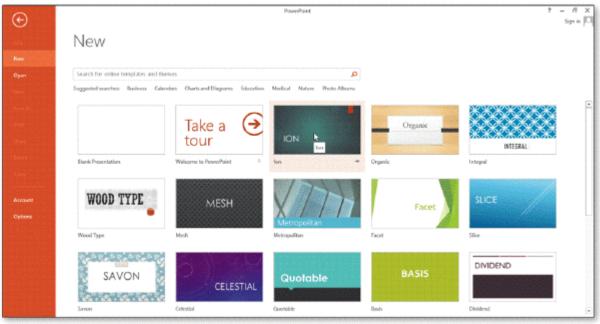


Visit TestBankDeal.com to get complete for all chapters

PowerPoint Chapter 1 — Creating and Editing a Presentation with Pictures

MULTIPLE CHOICE

1.	A PowerPoin a. calendar b. workshee		you (c.	c, professional-looking message to an audience. presentation database
	ANS: C	PTS:	1	REF:	PPT 2
2.	help one	e slide flow gra	cefull	y into the next d	uring a slide show.
	a. Videos			c.	Variants
	b. Transition	ns		d.	Shapes
	ANS: B	PTS:	1	REF:	PPT 2
3.	PowerPoint _ presented.	should rei	nforce	the speaker's m	essage and help the audience retain the information
	a. events			c.	markers
	b. slides			d.	files
	ANS: B	PTS:	1	REF:	PPT 2
4.	An accompar presentation.	nying give	es aud	ience members r	eference notes and review material for your
	a. handout			c.	file
	b. slide				database
	ANS: A	PTS:	1	REF:	PPT 2
5.	When you be	gin creating a 1	new P	owerPoint preser	ntation, you need to select a
	a. variant			c.	document
	b. theme			d.	slide
	ANS: B	PTS:	1	REF:	PPT 5

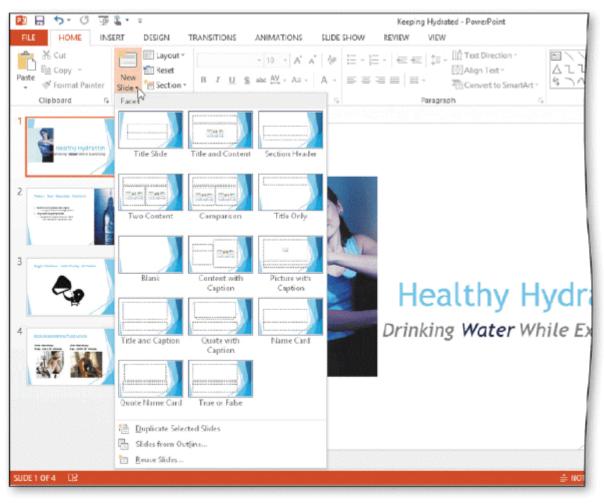


	Savon	Seces	Celestal	Quotable	Book Olvidend
6.	The accompanying for a. placeholder b. presentation	igure illı	ustrates the scre	c.	use to choose a title document theme
	ANS: D	PTS:	1	REF:	PPT 5
7.	A is a specific of a. placeholder b. slide show	design w	vith coordinatin	c.	rs, fonts, and special effects. chart document theme
	ANS: D	PTS:	1	REF:	PPT 5
8.	If you use the to a. placeholder b. variant	emplate	, as opposed to	c.	atted theme, you must make all design decisions. Blank Presentation Ion theme
	ANS: C	PTS:	1	REF:	PPT 5
9.	are the alternate a. Layouts b. Ions	e design	s that exist for e	c.	eme. Variants Placeholders
	ANS: C	PTS:	1	REF:	PPT 5
10.	When you open a ne a. Home b. Title Slide	w presei	ntation, a slide v	c.	e default layout appears. Blank Slide variant
	ANS: B	PTS:	1	REF:	PPT 7
11.	The box on a slide the text .	at has a	dotted or hatch	-marke	ed border and that contains the insertion point is a
	a. placeholder			c.	layout

	b. pane			d.	recorder
	ANS: A	PTS:	1	REF:	PPT 7
12.	PowerPoint assur a. clip art b. a title	nes every n	ew slide	c.	blank slide, has large font sizes transitions
	ANS: B	PTS:	1	REF:	PPT 7
13.	By default, slides a. right to left b. landscape	in a new p	resentati	c.	orientation. top to bottom portrait
	ANS: B	PTS:	1	REF:	PPT 7
14.	The Undo button a. HOME tab or b. Quick Access	n the ribboi		c.	vertical scroll bar status bar
	ANS: B	PTS:	1	REF:	PPT 8
15.	When you type the including the one a. ENTER b. DELETE ANS: C	that is inco		c. d.	the key to erase all the characters back to and BACKSPACE HOME PPT 8
16.	a. BACKSPAC b. SHIFT		entering	c.	placeholder creates a new paragraph. DELETE ENTER
	ANS: D	PTS:	1	REF:	PPT 8
17.	When you install tapping or clicking a. 2 b. 20			on the Quick A	llows you to reverse up to the last changes by Access Toolbar. 12 200
	ANS: B	PTS:	1	REF:	PPT 8
18.	a slide can l where desired. a. Coloring b. Styling	nelp you se	e slide e	c.	clearly so that you can position them precisely Formatting Zooming
	ANS: D	PTS:	1	REF:	PPT 10
19.	Text definer a. size b. style	s the appea	rance an	c.	ters, numbers, punctuation marks, and symbols. format font
	ANS: D	PTS:	1		PPT 10

A point is of an	n inch in	height.		
a. 1/72				1/5
b. 1/6			d.	1/65
ANS: A	PTS:	1	REF:	PPT 10
text has a slant	ed appea	rance.		
a. Colored			c.	Bolded
b. Highlighted			d.	Italicized
ANS: D	PTS:	1	REF:	PPT 11
The Italic button is l	ocated o	n the		
	oolbar			mini toolbar
b. FILE tab			d.	status bar
ANS: C	PTS:	1	REF:	PPT 11
	v slide fo	ollowing the titl	le slide	, PowerPoint uses the slide layout for the new
				Commonican
	nt			Blank
o. The and Conter	IL		u.	Diank
ANS: B	PTS:	1	REF:	PPT 15
You can insert a nev	v slide by	y pressing the	ke	eyboard shortcut keys.
a. CTRL+M	•	_		CTRL+N
b. CTRL+I			d.	CTRL+HOME
ANS: A	PTS:	1	REF:	PPT 16
You can move the in	nsertion p	point into the n	ext text	t placeholder by pressing the keyboard shortcu
keys.				
				CTRL+ENTER
b. CTRL+N			d.	CTRL+I
ANS: C	PTS:	1	REF:	PPT 18
In a multilevel bulle	ted list sl	lide, creating a	lower-	level paragraph is called the text
	ica noi si	nae, ereating a		promoting the text.
b. decreasing				increasing
ANS: A	PTS:	1		PPT 18
				(HOME (1 D
				(HOME tab Paragraph group)
b. (DESIGN lab 1	nemes g	group)	a.	VIEW tab Presentation Views group)
ANS: A	PTS:	1	REF:	PPT 21
To increase the font	size of s	elected text, ch	ose the	Encrease Font Size button, located .
		ŕ		on the mini toolbar
b. on the DESIGN	tab		d.	in the Paragraph gallery
ANS: C	PTS:	1	REF:	PPT 22
	a. 1/72 b. 1/6 ANS: A	a. 1/72 b. 1/6 ANS: A PTS:	b. 1/6 ANS: A PTS: 1	a. 1/72 b. 1/6 ANS: A PTS: 1 text has a slanted appearance. a. Colored

29.	Using the, you can a. Themes galleryb. New Slide galler		ose the arranger	c.	Fplaceholders on a new slide. Text gallery layout gallery
	ANS: D	PTS:	1	REF:	PPT 22
30.	You can type comme a. Slide pane b. Notes pane	ents to y	ourself in the _	c.	a specific slide while working in Normal view. Theme pane Navigation pane
	ANS: B	PTS:	1	REF:	PPT 28
31.	The default PowerPo a. Slide Sorter b. Notes Page	int view	is view.		Normal Slide Show
	ANS: C	PTS:	1	REF:	PPT 28
32.	The dialog box a. Themes b. Insert Media	allows	you to search fo	c.	insert files from a range of online sources. Clips Organizer Backstage view
	ANS: B	PTS:	1	REF:	PPT 30
33.	The dialog box a. Insert Media b. Tabs pane	allows	you to search fo	c.	art by using descriptive keywords. Slide Organizer Insert Pictures
	ANS: D	PTS:	1	REF:	PPT 30




34.	As shown in the accordance as point b. Facet	ompany	ing figure, the _	c.	row displays the Facet layout gallery. New Slide Previous Slide
	ANS: C	PTS:	1	REF:	PPT 41
35.	The process of moving a. drop and drag b. drag and drop	ng a slic	le object to a no	c.	drag and drip drip and drop
	ANS: B	PTS:	1	REF:	PPT 42
36.	A slide is a spe show.	cial ani	mation effect us	sed to p	progress from one slide to the next slide in a slide
	a. animation			c.	transition
	b. layout			d.	
	o. Tayout			u.	theme
	ANS: C	PTS:	1	REF:	PPT 45
37.	Document are	the deta	ils about a file.		
-	a. properties			c.	themes
	b. facts				keywords
	U. Tacis			u.	KC y W O1 U3

	ANS: A	PTS:	1	REF:	PPT 48
38.	Which of the followa. author b. date the presenc. theme d. variant			_	
	ANS: A	PTS:	1	REF:	PPT 48
39.	Which of the followa. F5 b. F7	wing keys	can you press	c.	a slide show starting with slide 1? F9 F11
	ANS: A	PTS:	1	REF:	PPT 50
40.	Sending electronic a. electronic b. brown	documen	ts is a way to c	c.	te to computing. hard copy green
	ANS: D	PTS:	1	REF:	PPT 52
MUL	ΓIPLE RESPONSI	E			
	Modified Multiple	Choice			
1.	A document theme a. color scheme b. font ANS: A, B, D			c. d.	print parameters shadows and reflections
2.	You can format slid a. font b. color ANS: A, B, C, D	de text by	changing the _	 c. d.	point size
3.	Font group)	crease For ont group nt Size ar	nt Size button)) row (HOME ta	c. ab d.	pressing the CTRL+I keys clicking the Font Size box arrow on the mini toolbar
	ANS: A, B, D	PTS:	1	REF:	PPT 12
4.		nd location		ers c.	number of clips that can be inserted number of slides in the presentation
	ANS: A, B	PTS:	1	REF:	PPT 22
5.	The Normal view i	s compos	ed of		

	a. Slide Paneb. Thumbnail	Pane		c. d.	Properties Pane Notes Pane
	ANS: A, B, D	PTS:	1	REF:	PPT 28
TRUI	E/FALSE				
1.	A slide show is	another name	e for a PowerP	oint pre	esentation.
	ANS: T	PTS:	1	REF:	PPT 2
2.	You easily can placeholder.	give slides in	a presentation	a profe	essional and integrated appearance by using a
	ANS: F	PTS:	1	REF:	PPT 5
3.	The default slice	de layouts are	set up in portra	ait orien	ntation.
	ANS: F	PTS:	1	REF:	PPT 7
4.	A paragraph is ends when you				mat that begins when you press the ENTER key and
	ANS: T	PTS:	1	REF:	PPT 8
5.	A level is a pos	sition within a	structure, such	n as an o	outline, that indicates the magnitude of importance.
	ANS: T	PTS:	1	REF:	PPT 8
6.	To display the	on-screen tou	ch keyboard, ta	ap the T	ouch Keyboard button on the Windows taskbar.
	ANS: T	PTS:	1	REF:	PPT 9
7.	Style defines th	ne hue of text	characters.		
	ANS: F	PTS:	1	REF:	PPT 10
8.	The mini toolb	ar contains the	e Italic button.		
	ANS: T	PTS:	1	REF:	PPT 11
9.	The Font Color	gallery is loc	ated in the Col	lor Grou	up on the DESIGN tab.
	ANS: F	PTS:	1	REF:	PPT 13
10.	The layout gall positioning and		0 slide layouts	with a	variety of placeholders to define text and content
	ANS: F	PTS:	1	REF:	PPT 22

11.	effects.	group of 10	ormatting choic	es for a	a document theme contain a set of lines and fill
	ANS: F	PTS:	1	REF:	PPT 26
12.	The Notes pane is l information.	ocated ab	ove the Slide p	ane and	d is an area where you can type notes and additional
	ANS: F	PTS:	1	REF:	PPT 28
13.	After you have crea appear on the right			scroll	bar containing scroll arrows and scroll boxes will
	ANS: T	PTS:	1	REF:	PPT 28
14.	A clip is a single m	edia file,	such as a photo	, illusti	ration, sound, or video.
	ANS: T	PTS:	1	REF:	PPT 30
15.	You can insert pict	ures, such	as scanned ph	otograp	ohs, line art, and artwork, into a presentation.
	ANS: T	PTS:	1	REF:	PPT 30
16.	Unlike clip art, you	cannot re	esize a photogra	aph usi	ng sizing handles.
	ANS: F	PTS:	1	REF:	PPT 35
17.	By default, PowerP	oint ends	a slide show w	ith a bl	lack slide.
	ANS: T	PTS:	1	REF:	PPT 40
18.	You can remove se	lected tex	t from a slide b	y press	sing the CTRL+X keyboard shortcut keys.
	ANS: T	PTS:	1	REF:	PPT 45
19.	A star next to a slid	le indicate	s that animatio	n effec	ts have been applied to that slide.
	ANS: T	PTS:	1	REF:	PPT 46
20.	The Preview Trans	itions butt	on is located in	n the Pr	review group on the HOME tab.
	ANS: F	PTS:	1	REF:	PPT 47
21.	To change docume	nt propert	ies, first tap or	click F	ILE on the ribbon to open the Properties view.
	ANS: F	PTS:	1	REF:	PPT 48
22.	When making a pre	esentation	to an audience	using l	PowerPoint, you use Notes Page view.
	ANS: F	PTS:	1	REF:	PPT 49
23	You can advance sl	lides durir	ng a slide show	by nre	ssing the PAGE DOWN key.

	ANS: T	PTS: 1	REF: PPT 52	
24.	Two popular electr	ronic image formats are	e PDF and XPS.	
	ANS: T	PTS: 1	REF: PPT 52	
25.	It is considered goo	od practice to save a pr	resentation before pri	inting it.
	ANS: T	PTS: 1	REF: PPT 52	
MOD	IFIED TRUE/FAL	SE		
1.	The Title Slide lay	out contains three text	placeholders.	
	ANS: F, two			
	PTS: 1	REF: PPT 7		
2.		you can modify or <u>forn</u>		ging its shape, size, color, and position
	ANS: T		PTS: 1	REF: PPT 10
3.	Each document for	rmat determines the co	lor scheme, font set,	and layout of a presentation.
	ANG. E thans			
	ANS: F, theme	DEE. DET 10		
4	PTS: 1	REF: PPT 10		
4.		s the height of text cha	racters.	
	ANS: F, size			
		REF: PPT 10		
5.	You can resize ima	nges by dragging the si	zing handles to a des	sired location.
	ANS: T		PTS: 1	REF: PPT 35
COM	PLETION			
1.	One of the more copresentation.	ommon uses of a prese	ntation is to enhance	a(n)
	ANS: oral			
	PTS: 1	REF: PPT 2		



2. Dashed lines around the border of a placeholder indicate that the placeholder is as shown in the accompanying figure.

ANS: selected

PTS: 1 REF: PPT 7

3. To encourage your audience's eyes to stop at the end of a line, you should avoid

ANS: line wraps

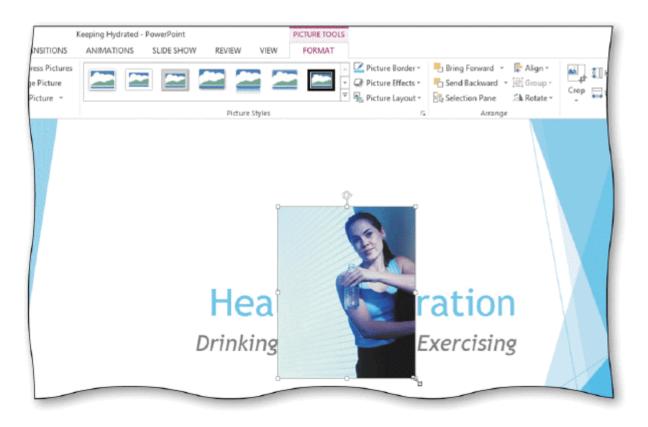
PTS: 1 REF: PPT 7



4. You can _____ a paragraph to select it, as shown in the accompanying figure.

ANS: triple-click

	PTS:	1	REF:	PPT 11	
5.	One w	ay to increase	font siz	e is to pr	ess CTRL+
	ANS:	SHIFT+>			
	PTS:	1	REF:	PPT 12	
6.	A(n)_				is a list of paragraphs, each of which is preceded by a bullet.
	ANS:	bulleted list			
	PTS:	1	REF:	PPT 17	
7.		e that consists			e level of bulleted text is called a(n)
	ANS:	multilevel bul	leted lis	st	
	PTS:	1	REF:	PPT 17	
8.	Creating text.	ng a high-level	paragra	aph in a 1	multilevel bulleted list is called
	ANS:	promoting			
	PTS:	1	REF:	PPT 18	
9.		you drag the so ou are about to			shows the number and title of the
	ANS:	slide indicator	î		
	PTS:	1	REF:	PPT 29	



10.	When you insert a clip on a slide without a clip content placeholder, the clip is inserted of the slide, as shown in the accompanying figure.							
	ANS: in the center							
	PTS: 1 REF: PPT 32							
11.	Clicking the deletes all letters in a box.							
	ANS: x button							
	PTS: 1 REF: PPT 32							
12.	When two slides contain similar information and have the same format, one slide and then making minor modifications to the new slide saves							
	time and increases consistency.							
	ANS: duplicating							
	PTS: 1 REF: PPT 41							
13.	PowerPoint 2013 does not allow you to text around a picture or other graphic.							
	ANS: wrap							

PTS: 1

REF: PPT 42

14.	The process of sliding or dragging and the	en dropping a thumbnail in a new location is called
	ANS: drag and drop	
	PTS: 1 REF: PPT 42	
15.	PowerPoint inserts text to the	of the insertion point.
	ANS: left	
	PTS: 1 REF: PPT 43	
16.	Details about a presentation can be found	in the presentation file's
	ANS: document properties	
	PTS: 1 REF: PPT 48	
17.	The conta properties.	ins areas where you can view and change document
	ANS: Document Information Panel	
	PTS: 1 REF: PPT 48	
18.	Pressing theslide.	function key runs the slide show starting with the first
	ANS: F5	
	PTS: 1 REF: PPT 50	
19.	a presenta form that can be read or viewed but typica	tion enables you to distribute the document to others in a ally not edited.
	ANS: Printing	
	PTS: 1 REF: PPT 52	
20.	Pressing theview.	keyboard shortcut keys displays the Print tab in Backstage
	ANS: CTRL+P	
	PTS: 1 REF: PPT 54	

MATCHING

Identify the letter of the choice that best matches the phrase or definition.

- a. CTRL+I
- b. F5
- c. CTRL+ENTER
- d. CTRL+M
- e. CTRL+Z

- f. CTRL+X
- g. CTRL+B
- h. CTRL+SHIFT+>
- i. CTRL+P
- j. CTRL+SHIFT+RIGHT ARROW
- 1. Move insertion point into next placeholder.
- 2. Run a slide show.
- 3. Bold text.
- 4. Italicize text.
- 5. Select a group of words.
- 6. Undo the last task.
- 7. Display the Print tab in Backstage view.
- 8. Increase font size.
- 9. Insert a new slide.
- 10. Remove text.

ANS:	C	PTS:	1	REF:	PPT 18
ANS:	В	PTS:	1	REF:	PPT 50
ANS:	G	PTS:	1	REF:	PPT 21
ANS:	A	PTS:	1	REF:	PPT 11
ANS:	J	PTS:	1	REF:	PPT 13
ANS:	E	PTS:	1	REF:	PPT 11
ANS:	I	PTS:	1	REF:	PPT 54
ANS:	H	PTS:	1	REF:	PPT 12
ANS:	D	PTS:	1	REF:	PPT 16
ANS:	F	PTS:	1	REF:	PPT 45
	ANS: ANS: ANS: ANS: ANS: ANS: ANS:	ANS: C ANS: B ANS: G ANS: A ANS: J ANS: E ANS: I ANS: H ANS: D ANS: F	ANS: B PTS: ANS: G PTS: ANS: A PTS: ANS: J PTS: ANS: E PTS: ANS: I PTS: ANS: I PTS: ANS: H PTS: ANS: D PTS:	ANS: B PTS: 1 ANS: G PTS: 1 ANS: A PTS: 1 ANS: J PTS: 1 ANS: E PTS: 1 ANS: I PTS: 1 ANS: I PTS: 1 ANS: H PTS: 1 ANS: D PTS: 1	ANS: B PTS: 1 REF: ANS: G PTS: 1 REF: ANS: A PTS: 1 REF: ANS: J PTS: 1 REF: ANS: E PTS: 1 REF: ANS: I PTS: 1 REF: ANS: I PTS: 1 REF: ANS: H PTS: 1 REF: ANS: D PTS: 1 REF:

ESSAY

1. How can you design a title slide that holds your audience's attention?

ANS:

A title should prepare your audience for the material they are about to see and hear. If you look for ways to focus attention on the theme and the method in which you plan to present the theme, then developing an effective title slide follows naturally. A unique photograph or graphic can help generate interest. It's also a good idea to introduce the topic with a startling fact, a rhetorical question, or a quotation. Ultimately, you must take your audience, the occasion, and the presentation's purpose into account.

PTS: 1 REF: PPT 31 TOP: Critical Thinking

2. What types of document properties does PowerPoint automatically update?

ANS:

PowerPoint automatically updates file system properties, such as the date you create or change a file, and statistics, such as the file size.

PTS: 1 REF: PPT 48 TOP: Critical Thinking

3. Why might you want to print a presentation?

ANS:

Some people prefer proofreading a hard copy of a presentation rather than viewing it on the screen. Copies can be distributed as handouts. Also, a hard copy can serve as a backup reference if your storage medium is lost or becomes corrupted.

PTS: 1 REF: PPT 52 TOP: Critical Thinking

CASE

Critical Thinking Questions

Case 1-1

Angela is creating a presentation to give at her company's annual picnic. She knows that PowerPoint 2013 offers new themes she can apply to her presentation to give it a fun and exciting look.

- 1. Where should Angela look to review different document themes?
 - a. in the Themes group on the DESIGN tab
- c. in the Themes group on the VIEW tab
- b. in the Themes tab in Backstage view
- d. in the Themes group on the INSERT tab

ANS:

A

PTS: 1

REF: PPT 26

TOP: Critical Thinking

- 2. How can Angela display a gallery of available themes?
 - a. press the F5 key

- c. click the More button in the Themes group
- b. click the Gallery button in the Themes
- d. press the F1 key

group

ANS: \mathbf{C}

PTS: 1 REF: PPT 26 TOP: Critical Thinking

Critical Thinking Questions

Case 1-2

Jean is ready to save and print her new presentation. Because she is just learning to use PowerPoint 2013, she is not sure where to find the Print commands.

- 3. How can Jean display the Print commands?
 - a. click the HOME tab on the ribbon and then c. press the CTRL+SHIFT+ALT keys click the Print button in the Save & Print

 - b. click the Print view button on the status bar d. click the FILE tab to open Backstage view
 - and then click the Print tab

ANS:

PTS: 1 REF: PPT 53 TOP: Critical Thinking

4. How can Jean preview each of her slides before she prints them?

a. click the Next Page or Previous Page

button in the Print gallery

b. scroll the slides vertically in the Print

gallery

c. scroll the slides horizontally in the Print

gallery

d. click the Slides button in the Print gallery

and click Preview

ANS:

Α

PTS: 1 REF: PPT 53 TOP: Critical Thinking

Word Chapter 1 — Creating, Formatting, and Editing a Word Document with a Picture

MULTIPLE CHOICE

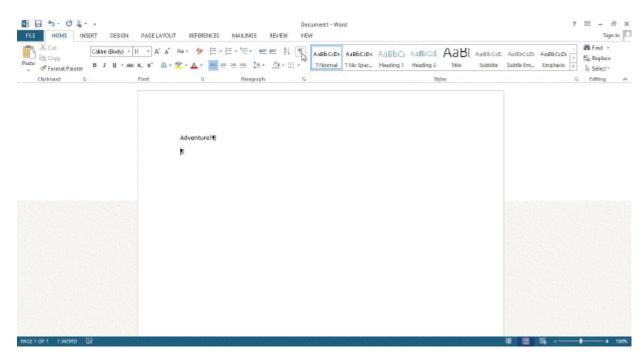
1	The	default	view	in	Word	ic	
1.	1 110	uctaun	VICW	Ш	woru	15	

a. Print Layout view

c. Web Layout view

b. Headline view d. Outline view

ANS: A PTS: 1 REF: WD 5



2.	The	as shown in the accompanying figure is a formatting mark that indicates where the	was
	pressed.		

a. TAB key

c. ENTER key

b. SPACEBAR

d. SHIFT key

ANS: C

PTS: 1

REF: WD 6

3. To enter a blank line into a document, press the key without typing any text on the line.

a. CTRL

c. ENTER

b. ALT

d. ESC

ANS: C

PTS: 1

REF: WD 7

4. Press the ENTER key in all of the following circumstances EXCEPT _____.

- a. to insert a blank line into a document
- b. when the insertion point reaches the right margin
- c. to begin a new paragraph
- d. in response to prompts in Word dialog boxes

ANS: B

PTS: 1

REF: WD 8

5.	When Word flags a p Check icon to a(n)		spelling or gra	ammar e	error, it also changes the Spelling and Grammar
	a. black circle	·			X
	b. green check mar	k		d.	red check mark
	ANS: C	PTS:	1	REF:	WD 9
6.		ire occu		same we	and then click on the shortcut menu to instruct ord in this document. Do Not Correct Ignore All
	ANS: D	PTS:	1	REF:	WD 10
7.	To move left one wo a. HOME b. CTRL+LEFT A		the keyboard,	c.	e key(s). ALT+CTRL+LEFT ARROW ALT+LEFT ARROW
	ANS: B	PTS:	1	REF:	WD 12
8.	a. LEFT ARROW	nning of	a line with the	c.	ard, press the key(s). HOME
	b. CTRL+HOME			d.	PAGE UP
	ANS: C	PTS:	1	REF:	WD 12
9.	To move to the end of a. DOWN ARROV b. END		ocument, press	c.	_ key(s). CTRL+DOWN ARROW CTRL+END
	ANS: D	PTS:	1	REF:	WD 12
10.	To move to the right a. ALT+RIGHT A b. F1	one wo	rd, press the _	c.	(s). CTRL+RIGHT ARROW RIGHT ARROW
	ANS: C	PTS:	1	REF:	WD 12
11.	To move up one para a. F1 b. ALT+UP ARRO		press the	c.	UP ARROW CTRL+UP ARROW
	ANS: D	PTS:	1	REF:	WD 12
12.	To move down one pa. ALT+DOWN Ab. CTRL+DOWN	RROW	_	c.	s). DOWN ARROW F1
	ANS: B	PTS:	1	REF:	WD 12
13.	To move to the botto a. ALT+CTRL+PA b. CTRL+PAGE D				ess the key(s). ALT+PAGE DOWN PAGE DOWN

	ANS: A	PTS:	1	REF:	WD 12
14.	To move to the top o a. CTRL+PAGE U b. ALT+CTRL+PA	P		c.	he key(s). PAGE UP ALT+PAGE UP
	ANS: B	PTS:	1	REF:	WD 12
15.	When you use the ke moves when you pre	-		fferent	position in the document, the automatically
	a. rosterb. insertion point			c. d.	\mathcal{E}
	ANS: B	PTS:	1	REF:	WD 12
16.	formatting is the appear on the screen a. Document b. Character	_		c.	Paragraph Object
	ANS: B	PTS:	1	REF:	WD 13
17.	document.	ety of d	locument	to assis	t you with coordinating visual elements in a
	a. layoutsb. formats			c. d.	
	ANS: C	PTS:	1	REF:	WD 14
18.	The, or typefac a. font b. font size	e, defin	es the appearan		shape of letters, numbers, and special characters. point paragraph formatting
	ANS: A	PTS:	1	REF:	WD 14
19.	On most computers, a. 8 b. 11	the defa	ault font size in	c.	18 <u>14</u> . 16
	ANS: B	PTS:	1	REF:	WD 14
20.	A(n) paragraph a. headline b. centered	is a pa	ragraph that beş	c.	th a dot or other symbol. bulleted indexed
	ANS: C	PTS:	1	REF:	WD 14
21.	The file type id adoc bdocx	entifies	a Word 2013 o	c.	ntdot .doct
	ANS: B	PTS:	1	REF:	WD 15

22. Which of the following colors suggests neutrality?

	a. greenb. brown				red gray
	ANS: D	PTS:	1	REF:	WD 31
23.	With more than well together.	_ predef	fined color sche	emes, W	ord provides a simple way to select colors that work
	a. 15 b. 20				30 40
	ANS: B	PTS:	1	REF:	WD 31
24.	The default color scl a. Microsoft b. Standard	neme is	called		Calibri Office
	ANS: D	PTS:	1	REF:	WD 31
25.	To select nonadjacer while holding down a. HOME b. F1			itional i c.	s usual, press and hold down the key, and then tems. CTRL ALT
	ANS: C	PTS:	1	REF:	WD 32
26.	You can select chara a. SHIFT+RIGHT b. CTRL+SHIFT+	ARRO	W	c.	SHIFT+END SHIFT+UP ARROW
	ANS: A	PTS:	1	REF:	WD 32
27.	You can select a doc a. SHIFT+HOME b. CTRL+A	eument l	by using the	c.	SHIFT+END CTRL+SHIFT+END
	ANS: B	PTS:	1	REF:	WD 32
28.	You can select a par a. CTRL+END b. SHIFT+HOME	agraph l	by using the	c.	CTRL+SHIFT+DOWN ARROW CTRL+SHIFT+END
	ANS: C	PTS:	1	REF:	WD 32
29.	You can select multi a. CTRL+END b. CTRL+A	ple para	agraphs by usin	c.	key repeatedly. SHIFT+HOME CTRL+SHIFT+DOWN ARROW
	ANS: D	PTS:	1	REF:	WD 32
30.	You can select a wo a. CTRL+SHIFT+ b. CTRL+A			c.	SHIFT+RIGHT ARROW CTRL+W
	ANS: A	PTS:	1	REF:	WD 32

31.	You can select multi a. CTRL+A b. CTRL+SHIFT+1	_		c.	SHIFT+RIGHT ARROW
	b. CIKL+SHIFI+	KIGHI	ARROW	a.	CTRL+SHIFT+END
	ANS: B	PTS:	1	REF:	WD 32
32.	a. sizing	nd circle	s around a sele	c.	aphic are called handles. base dimension
	b. shape				
	ANS: A	PTS:	1	REF:	WD 35
33.	When you tap or clica graphic is positioned				ed graphic, Word provides options for changing hove
	a. Layout Optionsb. Image Options				Positioning Graphic Placement
	ANS: A	PTS:	1	REF:	WD 35
34.	To see the height and Tools Format tab.	d width	of the currently	selecto	ed graphic, look in the group on the Picture
	a. Measurements				Size
	b. Options			d.	Dimensions
	ANS: C	PTS:	1	REF:	WD 37
35.	When you drag a gradirection.	nphic's _	handle, the	-	ic moves in either a clockwise or counterclockwise
	a. turn				selection
	b. rotate			d.	revolution
	ANS: B	PTS:	1	REF:	WD 38
36.	Dialog Box Launche click Center in the li	er, tap or st, and t	click thehen tap or click	tab, tag the OI	
	a. Layoutb. Alignment				Format
	ANS: A	PTS:	1		WD 43-WD 44
37.	inserted later.	anges th	at occur when		s been omitted from a document and must be
	a. Additionsb. Deletions			c. d.	
	ANS: A	PTS:	1	REF:	WD 46
38.	Press the key(s a. CTRL+HOME b. DELETE) to eras	se one character		left of the insertion point. BACKSPACE END
	ANS: C	PTS:	1		WD 48
	71110. C	110.	1	ILLI.	

39.	Press the key(s) a. CTRL+HOME b. DELETE	to eras	se one character	c.	right of the insertion point. BACKSPACE END			
	ANS: B	PTS:	1	REF:	WD 48			
40.	In Word, you can cre a. PDF b. XPS	ate elec	etronic image fi		ugh the tab in the Backstage view. Print Convert			
	ANS: C	PTS:	1	REF:	WD 51			
MUL	ΓIPLE RESPONSE							
	Modified Multiple (Choice						
1.	 In which of the following circumstances should you press the ENTER key? a. To insert a blank line in a document b. To terminate a short line of text and advance to the next line c. To begin a new paragraph d. To respond to questions or prompts in Word dialog boxes, task panes, and other on-screen objects 							
	ANS: A, B, C, D	PTS:	1	REF:	WD 8			
2.	The text in a flyer is a. footer b. headline ANS: B, C, D	organiz PTS:		c. d.				
3.	Word provides a mea a. applications b. indices ANS: C, D			c. d.	- 			
4.	The color orange den a. success b. creativity	otes	·		victory harmony			
	ANS: A, B, C	PTS:	1	REF:	WD 31			
5.	Word provides a varia. shape b. color	ety of p	oicture effects, i	ncludin c. d.				
	ANS: A, B, C, D	PTS:	1	REF:	WD 39			

TRUE/FALSE

1. If Word finds a potential error in a document, a red, green, or blue wavy underline flags the problem.

	ANS: T	PTS: 1	REF:	WD 6
2.	A raised dot (·) show	s where the ENTER k	ey was	pressed.
	ANS: F	PTS: 1	REF:	WD 6
3.	Each time the ENTE	R key is pressed, Word	d create	es a new paragraph.
	ANS: T	PTS: 1	REF:	WD 6
4.	Wordwrap forces you	u to stop typing words	and pro	ess the ENTER key at the end of each line.
	ANS: F	PTS: 1	REF:	WD 8
5.	As you enter text in t point reaches the righ		indow,	you must press the ENTER key when the insertion
	ANS: F	PTS: 1	REF:	WD 8
6.	A document may wo	rdwrap differently dep	ending	on the type of printer being used.
	ANS: T	PTS: 1	REF:	WD 9
7.	A flagged word is on	e that is misspelled.		
	ANS: F	PTS: 1	REF:	WD 9
8.	To minimize wrist in	jury, switch frequently	y amonş	g touch gestures, the keyboard, and the mouse.
	ANS: F	PTS: 1	REF:	WD 12
9.	Paragraph formatting	g requires the paragrap	h to be	selected prior to formatting.
	ANS: F	PTS: 1	REF:	WD 13
10.	A single point is about	ut 1/12 of an inch in he	eight.	
	ANS: F	PTS: 1	REF:	WD 14
11.	Formatting marks ma	ay not display properly	on the	screen with some fonts.
	ANS: T	PTS: 1	REF:	WD 14
12.	The mouse pointer be click on the screen.	ecomes different shape	es depei	nding on the pointer's location and locations you
	ANS: T	PTS: 1	REF:	WD 19
13.	When shading paragraph.	raphs, Word shades fro	om the	left margin to the right margin of the current
	ANS: T	PTS: 1	REF:	WD 21

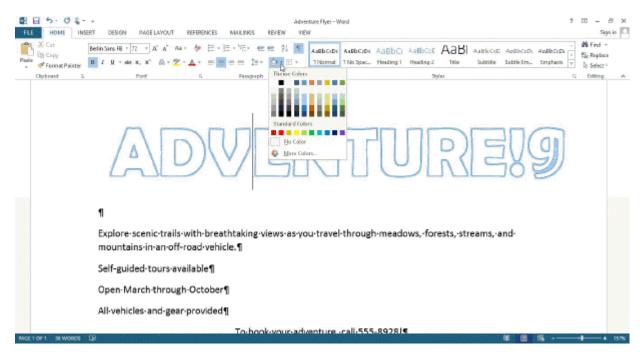
14.	Word provides an U	ndo but	ton that can be	used to	cancel the most recent command or action.			
	ANS: T	PTS:	1	REF:	WD 24			
15.	5. To reload a picture taken with a digital camera means to copy the digital picture from the camera to your computer.							
	ANS: F	PTS:	1	REF:	WD 33			
16.	To zoom a document the document in the	_		repeate	dly pinch and stretch in order to change the size of			
	ANS: T	PTS:	1	REF:	WD 35			
17.	If you add a color gr color scheme, for m				colors in the image are not part of the document's terest.			
	ANS: F	PTS:	1	REF:	WD 35			
18.	A selected graphic of group on the Format				Height and Shape Width text boxes in the Size			
	ANS: T	PTS:	1	REF:	WD 37			
19.	Using document proview a document's p	_	-		s time locating a particular file because they cannot document.			
	ANS: F	PTS:	1	REF:	WD 44			
20.	By creating consiste documents.	ent prope	erties for files h	aving s	imilar content, users can better organize their			
	ANS: T	PTS:	1	REF:	WD 44			
21.	Some organizations details about these f	•	Word users to	add doc	ument properties, so that other employees can view			
	ANS: T	PTS:	1	REF:	WD 44			
22.	Word inserts text to	the righ	t of the insertion	n point				
	ANS: F	PTS:	1	REF:	WD 48			
23.	With electronic imathe original docume				and XPS, users must have the software that created XPS file.			
	ANS: F	PTS:	1	REF:	WD 51			
24.	If you want to print button on the Standa			cument	, display the Print dialog box by clicking the Print			

	ANS: F	ſ	PTS:	I	REF:	WD 51			
25.	To quit	Word, tap or	click th	e Restore butto	on on th	e right sid	le of the title b	ar.	
	ANS: F	7	PTS:	1	REF:	WD 53			
MOD	IFIED T	RUE/FALSI	E						
1.				ndicates the tex	•		contextual spel	ling error suc	ch as the
	ANS: F	, blue							
	PTS: 1		REF:	WD 9					
2.	The Star	ndard toolbar	appear	s whenever you	ı select	text.			
	ANS: F	, mini toolba	r						
	PTS: 1		REF:	WD 16					
3.				document ther ks in a docume					for text,
	ANS: F	F, 12							
	PTS: 1		REF:	WD 31					
4.				picture <u>format</u> e's look to a m					
	ANS: F	s, styles							
	PTS: 1		REF:	WD 38					
5.				, <u>standard</u> prop tatistics, such a					
	ANS: F	, automatical	ly upda	ited					
	PTS: 1		REF:	WD 44					
COM	PLETIO	N							
1.	A(n) on a prin	nted documen	ıt.	is a ch	aracter	that Word	l displays on t	he screen but	is not visible
	ANS: formatti nonprint	ng mark ting character							

	PTS:	1	REF:	WD 6	
2.				misspelled wor type a punctuati	ds and displays the corrected word when you press the on mark.
	ANS:	SPACEBAR			
	PTS:	1	REF:	WD 9	
3.	The _ line.			_ copy in a flyer	consists of all text between the headline and the signature
	ANS:	body			
	PTS:	1	REF:	WD 11	
4.	Many charac	word processing eters are wider	ng docu than oth	ments use	character fonts, where some
	ANS:	variable			
	PTS:	1	REF:	WD 11	
5.					an display in the document window, Word ttom portion of the document off the screen.
	ANS:	scrolls			
	PTS:	1	REF:	WD 12	
6.				is the proces	s of changing the appearance of a paragraph.
	ANS:	Paragraph for	matting		
	PTS:	1	REF:	WD 13	
7.	in prin			is the proces	s of changing the way characters appear on the screen and
	-	Character for	mattina		
				NID 12	
	PTS:			WD 13	
8.	In Wo	rd, the			font usually is Calibri.
	ANS:	default			
	PTS:	1	REF:	WD 14	
9.	When margin	a headline is _ns on the page.			, it is positioned horizontally between the left and right

ANS: centered

PTS: 1 REF: WD 15



10. When you ______ text, using the tools shown in the accompanying figure, Word colors the rectangular area behind any text or graphics.
ANS: shade
PTS: 1 REF: WD 21

11. A(n) _____ list is a series of paragraphs, each beginning with a dot character.

ANS: bulleted

PTS: 1 REF: WD 23

12. text prints with an underscore below each character.

ANS: Underlined

PTS: 1 REF: WD 29

13. A selected graphic appears surrounded by a(n) ______, which has small squares and circles around its edges.

ANS: selection rectangle

PTS: 1 REF: WD 35

14.			incl	udes both enlarging and reducing the size of a graphic.
	ANS: Resizing			
	PTS: 1	REF:	WD 36	5
15.	A(n)your computer.			is a computer program that can damage files and programs on
	ANS: virus			
	PTS: 1	REF:	WD 37	7
16.	In characters to the rig	ht of the	, a	is a character is typed Word inserts the character and moves all the haracter one position to the right.
	ANS: insert mode			
	PTS: 1	REF:	WD 48	3
17.	The default typing r	node in	Word is	mode.
	ANS: insert			
	PTS: 1	REF:	WD 48	3
18.	With the new location and	d then in	editii sert it th	ng, you select the text to be moved, then drag the selected item to here.
	ANS: drag and drop drag-and-drop			
	PTS: 1	REF:	WD 49)
19.	A(n)			is information that exists on a physical medium such as paper.
	ANS: hardcopy printout			
	PTS: 1	REF:	WD 51	I
20.	a computer.	co:	mputing	involves reducing the environmental waste generated when using
	ANS: Green			
	PTS: 1	REF:	WD 51	I.

MATCHING

Identify the letter of the choice that best matches the phrase or definition.

a. font
b. font size
c. point
d. style
e. Normal
f. Calibri
g. theme
h. headline
i. character
j. color scheme

- 1. About 1/72 of one inch in height.
- 2. The default font in Word.
- 3. Type of formatting used to emphasize certain words and improve readability of a document.
- 4. Uses points as the units of measurement.
- 5. Identifies 12 complementary colors for text, background, accents, and links.
- 6. The first line of text on a flyer.
- 7. The default style in Word.
- 8. A set of unified formats for fonts, colors, and graphics.
- 9. Defines the appearance and shape of the letters, numbers, and special characters.
- 10. A named group of formatting characteristics.

1.	ANS:	C	PTS:	1	REF:	WD 14
2.	ANS:	F	PTS:	1	REF:	WD 14
3.	ANS:	I	PTS:	1	REF:	WD 13
4.	ANS:	В	PTS:	1	REF:	WD 14
5.	ANS:	J	PTS:	1	REF:	WD 31
6.	ANS:	H	PTS:	1	REF:	WD 11
7.	ANS:	E	PTS:	1	REF:	WD 5
8.	ANS:	G	PTS:	1	REF:	WD 14
9.	ANS:	A	PTS:	1	REF:	WD 14
0.	ANS:	D	PTS:	1	REF:	WD 38

ESSAY

1

1. Under what circumstances should you press the ENTER key when typing in Word?

ANS:

You should only press the ENTER key:

- To insert a blank line(s) in a document
- To begin a new paragraph
- To terminate a short line of text and advance to the next line
- To respond to questions or prompts in Word dialog boxes, task panes, and other on-screen objects

PTS: 1 REF: WD 8 TOP: Critical Thinking

2. The text in a flyer is organized into three areas. List all three and briefly describe each.

ANS:

• The headline is the first line of text on the flyer. It conveys the product or service being offered, such as a car for sale or personal lessons, or the benefit that will be gained, such as a convenience, better performance, greater security, higher earnings, or more comfort; or it can contain a message such as a lost or found pet.

- The body copy consists of text between the headline and the signature line. This text highlights the key points of the message in as few words as possible. It should be easy to read and follow. While emphasizing the positive, the body copy must be realistic, truthful, and believable.
- The signature line, which is the last line of text on the flyer, contains contact information or identifies a call to action.

PTS: 1 REF: WD 11 TOP: Critical Thinking

3. By formatting the characters and paragraphs in a document, you can improve its overall appearance. List the formatting suggestions to consider when designing a flyer.

ANS:

- Increase the font size of characters. Flyers usually are posted on a bulletin board or in a window. Thus, the font size should be as large as possible so that passersby easily can read the flyer. To give the headline more impact, its font size should be larger than the font size of the text in the body copy. If possible, make the font size of the signature line larger than the body copy but smaller than the headline.
- Change the font of characters. Use fonts that are easy to read. Try to use only two different fonts in a flyer, for example, one for the headline and the other for all other text. Too many fonts can make the flyer visually confusing.
- Change paragraph alignment. The default alignment for paragraphs in a document is left-aligned, that is, flush at the left margin of the document with uneven right edges. Consider changing the alignment of some of the paragraphs to add interest and variety to the flyer.
- Highlight key paragraphs with bullets. A bulleted paragraph is a paragraph that begins with a dot or other symbol. Use bulleted paragraphs to highlight important points in a flyer.
- Emphasize important words. To call attention to certain words or lines, you can underline them, italicize them, or bold them. Use these formats sparingly, however, because overuse will minimize their effect and make the flyer look too busy.
- Use color. Use colors that complement each other and convey the meaning of the flyer. Vary colors in terms of hue and brightness. Headline colors, for example, can be bold and bright. Signature lines should stand out more than body copy but less than headlines. Keep in mind that too many colors can detract from the flyer and make it difficult to read.

PTS: 1 REF: WD 14 TOP: Critical Thinking

CASE

Critical Thinking Questions Case 1-1

Your colleague Frank is editing a friend's novel in Word. To speed up the process, Frank would like to take advantage of the various techniques available for selecting text, and he asks you for help.

1. Which of the following techniques will allow Frank to select an entire sentence?

a. click the sentence	c. press and hold down the CTRL key and
a: enek the sentence	c. press and note down the critic key and

	then click the sentence
b. double-click the sentence	d. move the mouse to the left of the sentence
	and then triple-click

ANS:

C

PTS: 1

REF: WD 32

TOP: Critical Thinking

2. Frank would like to be able to select a full paragraph. Which of the following techniques will work?

a. triple-click the paragraph	c. click the paragraph
b. double-click the paragraph	d. move the mouse to the left of the
	paragraph and then double-click

ANS:

Α

PTS: 1

REF: WD 32

TOP: Critical Thinking

Critical Thinking Questions

Case 1-2

You have written a novella on your new laptop and now, as you prepare to find a literary agent for your work, you would like to do some formatting of it to make it more appealing to prospective agents.

3. Which of the following changes you make to your text is an example of paragraph formatting?

a. underlining the title on the title page	c. putting the title in boldface
b. italicizing the dedication section on the	d. centering all of the lines of text on the title
first page of the text	page

ANS:

D

PTS: 1

REF: WD 13

TOP: Critical Thinking

4. In your novella, you can change the formatting of all of the following EXCEPT .

a. a question mark	c. the asterisk symbol
b. paragraph marks	d. the numeral 5

ANS:

В

PTS: 1

REF: WD 13

TOP: Critical Thinking

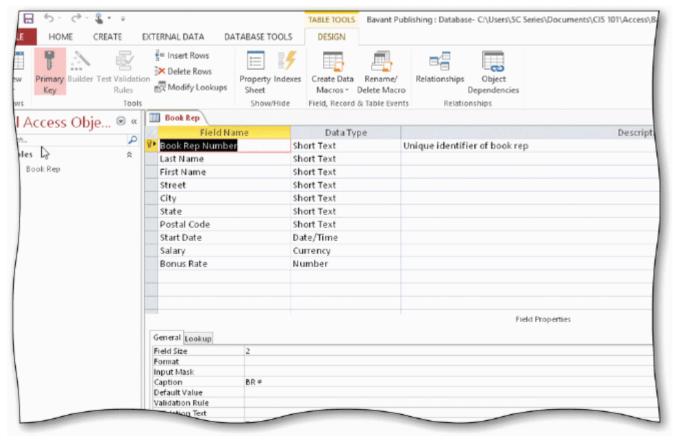
Access Chapter 1 — Databases and Database Objects: An Introduction

MULTIPLE CHOICE

1.	Access is a		
	a. word processing software toolb. file management system	c. d.	workbook management system database management system
	ANS: D PTS: 1	REF:	AC 2
2.	In a(n) database such as those main each of which contains information on a a. tabular b. record	specific su c.	Access, a database consists of a collection of tables, abject. attribute relational
	ANS: D PTS: 1	REF:	AC 2
3.	A(n) contains information about a a. attribute b. record	c. d.	field column
	ANS: B PTS: 1	REF:	AC 3
4.	fields.		to Access and cannot be used for the names of
	a. Reservedb. Restricted		Significant Tagged
	ANS: A PTS: 1	REF:	AC 4
5.	In Access, table and field names can be	up to	characters in length.
	a. 256b. 128		64 32
	ANS: C PTS: 1	REF:	AC 8
6.	A field whose data type is can con a. Alpha b. Character	c.	aracters. Normal Short Text
	ANS: D PTS: 1	REF:	AC 9
7.	A(n) data type can store a variable total number of characters may exceed 2		text or combination of text and numbers where the
	a. Memo b. Long Text	c.	Variable Character
	ANS: B PTS: 1	REF:	AC 9
8.	Access will increment the number by 1 a. Sequential	as each nev c.	Incremental
	b. ValueIncrement	d.	AutoNumber

	ANS: D	PTS:	1 REI	AC 9	
9.	spreadsheet.	_ data typ		ned file, such as an image, do	ocument, chart, or
	a. Attachmentb. File			Document Extend	
	ANS: A	PTS:	1 REI	AC 9	
10.	A field whose data the table.	type is	can store an OL	oject, which is an object link	ed to or embedded in
	a. Illustrationb. Image			Bitmap OLE object	
	ANS: D	PTS:	1 REI	AC 9	
11.	A field whose data a. URL b. Web	type is		nn be used as a hyperlink ad Placeholder Hyperlink	dress.
	ANS: D	PTS:	1 REI	AC 9	
12.	When you assign a(name, in datasheets a. alternate b. caption	n) to and in for	rms.	splay the value you assign, abbreviation tag	rather than the field
	ANS: B	PTS:	1 REI	AC 10	
13.	When you create a field in the table.	table in Da	atasheet view, Acc	automatically adds a field ca	lled as the first
	a. AutoNumberb. AutoFill			ID PrimaryID	
	ANS: C	PTS:	1 REI	AC 11	
	To define an additional New Field b. Add Field	onal field i		or click the column he Click to Add Insert Field	ading.
	ANS: C	PTS:	1 REI	AC 14	
15.	To undo the most re Toolbar.	ecent chan	ge to a table struct	tap or click the button	on the Quick Access
	a. Cancelb. Reverse			Back Undo	
	ANS: D	PTS:	1 REI	AC 15	
16.		_	_	ick the column heading for	the field, and then tap
	or click on the a. Remove Field b. Delete Field	SHOFICUL 1		Delete Column Remove Column	

	ANS: B	PTS:	1	REF:	AC 15
17.	To change the name click on the shoa. Change Column b. Rename Column	ortcut m		ype the c.	ght-click the column heading for the field, tap or desired field name. Change Field Rename Field
	ANS: D	PTS:	1	REF:	AC 15
18.	To show the symbol whose data type is C a. Field Size b. Format			c.	lar sign, change the property for the field Caption Description
	ANS: B	PTS:	1	REF:	AC 15
19.				or click c.	hold or right-click the column heading for the field on the shortcut menu. Add Column Add Field
	ANS: B	PTS:	1	REF:	AC 15-AC 16
20.	tap or click on	_			right-click the table in the Navigation Pane and then
	a. Table Designb. Layout View				Structure View Design View
	ANS: D	PTS:	1	REF:	AC 17



21.	In the accompanying field indicates that B		• •		opears in the row selector for the Book Rep Number for the table.
	a. principal keyb. foreign key				main key primary key
	ANS: D	PTS:	1	REF:	AC 17
22.	In the accompanying a. Structure view b. Design view	g figure,	the Book Rep	c.	splays in Layout view Table view
	ANS: B	PTS:	1	REF:	AC 17
23.	In the accompanying a. row selector b. field selector	figure,	the small box	c.	o the left of each field is called the field bar current field bar
	ANS: A	PTS:	1	REF:	AC 18
24.	To add a record to a a. Add New b. New (blank)	table, ta	p or click the _	c.	cord button. Last Insert (New)
	ANS: B	PTS:	1	REF:	AC 23

25. You can place an insertion point by tapping or clicking in the field or by pressing .

	a. F2b. F3				F4 F5
	ANS: A	PTS:	1	REF:	AC 23
26.	To delete a record, ta a. CTRL+DELETE b. CTRL+Y		ck the record se	c.	for the record, and then press the key(s). DELETE CTRL+K
	ANS: C	PTS:	1	REF:	AC 23
27.				ck Proo	e rules, tap or click FILE to open the Backstage fing in the dialog box that displays. Options Grammar
	ANS: C	PTS:	1	REF:	AC 23
28.	To save the changes a. status bar b. TABLE TOOLS		yout of a table	c.	click the Save button on the Navigation Pane Quick Access Toolbar
	ANS: D	PTS:	1	REF:	AC 28
29.	To change the print of PREVIEW tab. a. Portrait/Landscarb. Orientation		on from portrai	c.	dscape, tap or click the button on the PRINT Switch Orientation Landscape
	ANS: D	PTS:	1	REF:	AC 31
30.	To import data to a ta a. DATABASE TO b. FILE		or click the	c.	on the ribbon. EXTERNAL DATA IMPORT
	ANS: C	PTS:	1	REF:	AC 33
31.	To open the Navigation a. Open Navigation b. Open Pane		e, tap or click th	c.	Button. Shutter Bar Open/Close Navigation Bar Show/Hide
	ANS: C	PTS:	1	REF:	AC 40
32.	To create a query usi Wizard button. a. CREATE b. INSERT	ng the (Query Wizard,	tap or c c. d.	lick on the ribbon and then click the Query NEW OBJECT REPORT
	ANS: A	PTS:	1	REF:	AC 40
33.	and tap or click a. Datasheet View			c.	d or right-click the query in the Navigation Pane Results View Run
	b. Open			u.	IXIII

	ANS: B	PTS:	1	REF:	AC 42-AC 43
34.	then tap or clicka. Open			c.	right-click the query in the Navigation Pane and Query Window
	b. SQL			d.	Design View
	ANS: D	PTS:	1	REF:	AC 42
35.	To create an initial rea. Layout b. Report Layout	eport th	at can be modif	c.	Layout view, tap or click on the CREATE tab. Report Simple Report
	ANS: C	PTS:	1	REF:	AC 49
36.	To exit Access, tap of a. Quit b. Stop	or click	the button	c.	right side of the title bar. End Close
	ANS: D	PTS:	1	REF:	AC 56
37.	To back up the datab Backstage view. a. Close and Back b. Back Up Curren	Up	t is currently op	c.	the command on the Save As tab in the Save As Back Up Back Up Database
	ANS: D	PTS:	1	REF:	AC 56
38.	To compact and repa a. Restore b. Fix	nir a dat	abase, tap or cli		button in the Info gallery in the Backstage view. Compaction Compact & Repair
	ANS: D	PTS:	1	REF:	AC 57
39.	or click on the a. Erase	-	•	c.	t-click the object in the Navigation Pane and then tap Delete
				d.	Remove
	ANS: C	PTS:	1	REF:	AC 58
40.	tap or click on	-	•		ht-click the object in the Navigation Pane and then
	a. New Nameb. Redefine			c. d.	Rename Save Name
	ANS: C	PTS:	1	REF:	AC 58
MUL	TIPLE RESPONSE				
	Modified Multiple	Choice			
1	File names cannot co		(n)		
	THE HATHES CARRIED CO				

	a. question mark (?) b. colon (:))			space underscore (_)
	ANS: A, B	PTS:	1	REF:	AC 7
2.	Field names cannot c a. square brackets (b. periods (.)		·		hyphens (-) accent graves (')
	ANS: A, B, D	PTS:	1	REF:	AC 8
3.	The Access window a. Navigation Pane b. Content pane	consists	s of a variety of	c.	onents. These include the Object tabs Quick Access Toolbar
	ANS: A, C, D	PTS:	1	REF:	AC 8
4.	A field with a Yes/No. a. True/False b. One/Zero	o data t	ype can store o	c.	of two values. The choices are Yes/No On/Off
	ANS: A, C, D	PTS:	1	REF:	AC 9
5.	You can create a tabla. Design view b. Blank view	e in	_·		Layout view Datasheet view
	ANS: A, D	PTS:	1	REF:	AC 10
TRUI	E/FALSE				
1.	In Access, the colum	ns in a	table are called	records	S.
	ANS: F	PTS:	1	REF:	AC 3
2.	A unique identifier al	lso is ca	ılled a primary	key.	
	ANS: T	PTS:	1	REF:	AC 3
3.	In Access, field name	es canno	ot contain digit	S.	
	ANS: F	PTS:	1	REF:	AC 8
4.	The Navigation Pane	contair	ns a list of all th	ne objec	ets in the database.
	ANS: T	PTS:	1	REF:	AC 8
5.	In Datasheet view, a	table is	represented as	a collec	ction of rows and columns called a list.
	ANS: F	PTS:	1	REF:	AC 8
6.	The maximum numb	er of ch	aracters allowe	ed in a f	field whose data type is Short Text is 255 characters.

ANS: T PTS: 1 REF: AC 9

7. Fields that contain numbers but will not be used for arithmetic operations usually are assigned a data type of Memo.

ANS: F PTS: 1 REF: AC 9

8. The Currency data type is used for fields that contain only monetary data.

ANS: T PTS: 1 REF: AC 9

9. The Character data type is used for a field that can store a variable amount of text or combinations of text and numbers where the total number of characters may exceed 255.

ANS: F PTS: 1 REF: AC 9

10. When Access first creates a database, it automatically creates a table.

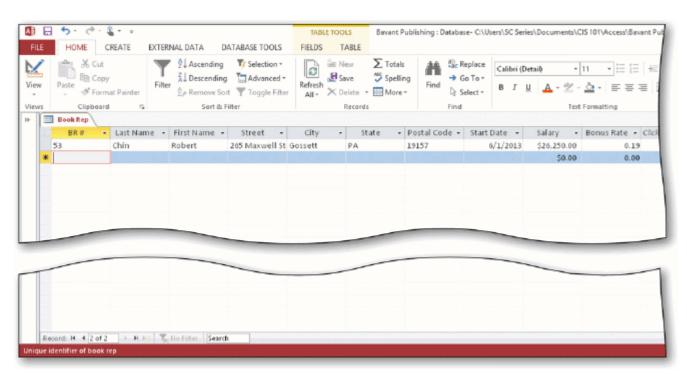
ANS: T PTS: 1 REF: AC 11

11. One way to undo changes to a field is to click the Undo button on the status bar.

ANS: F PTS: 1 REF: AC 15

12. The AutoError Correction feature of Access corrects common data entry errors.

ANS: F PTS: 1 REF: AC 23



13. As shown in the accompanying figure, you can move to the end of a table to a position for entering a new record by clicking the Insert record Navigation button.

	ANS: F	PTS:	1	REF:	AC 26
14.	As shown in the accepte the table.	ompany	ing figure, you	can use	e the Last record button to move to the last record in
	ANS: T	PTS:	1	REF:	AC 26
15.	As shown in the accordeced Navigation by		ing figure, you	can mo	eve to the first record in a table by clicking the Start
	ANS: F	PTS:	1	REF:	AC 26
16.	Changing the colum	n width	in a datasheet o	changes	the structure of a table.
	ANS: F	PTS:	1	REF:	AC 28
17.	Landscape orientation	on mean	s the printout is	across	the length (height) of the page.
	ANS: T	PTS:	1	REF:	AC 29
18.	To print a wide data orientation.	base tab	le, a table who	se conte	ents do not fit on the screen, you will need portrait
	ANS: F	PTS:	1	REF:	AC 29
19.	To preview and then	print th	e contents of a	table, u	se Table Preview.
	ANS: F	PTS:	1	REF:	AC 30
20.	Form view displays	a single	record at a tim	e.	
	ANS: T	PTS:	1	REF:	AC 45
21.	Layout view shows	a report	on the screen a	nd allov	ws the user to make changes to the report.
	ANS: T	PTS:	1	REF:	AC 50
22.	Standard properties subject.	are asso	ciated with all	Microso	oft Office documents and include author, title, and
	ANS: T	PTS:	1	REF:	AC 54
23.	The DATABASE To	OOLS ta	ab provides cor	nmands	to save a database with another name.
	ANS: F	PTS:	1	REF:	AC 57
24.	Each customer has o		rep, but each b	ook rej	p can have many customers. This is an example of a
	ANS: T	PTS:	1	REF:	AC 62

	ANS:	T	PTS:	1	REF:	AC 62			
MOD	IFIED	TRUE/FALSI	E						
1.				bes a database tecific subject.				tables, eac	ch of which
	ANS:	F, relational							
	PTS:	1	REF:	AC 2					
2.		I that has the <u>C</u>			store a	unique sequ	ential nun	nber that A	access assigns to a
	ANS:	F, AutoNumb	er						
	PTS:	1	REF:	AC 9					
3.				d, press and hol the shortcut m					the field, and then
	ANS:	T			PTS:	1	REF:	AC 15	
4.				sting fields, pre , and then tap of					ading for the field enu.
	ANS:	F, Field							
	PTS:	1	REF:	AC 15-AC 16					
5.		_		old or right-clic t menu.			ng for the	field, and t	then tap or click
	ANS:	F, Delete							
	PTS:	1	REF:	AC 15					
СОМ	PLETI	ON							
1.		the database; a							change, and delete and create forms
	ANS:	database mana	agement	system					
	PTS:	1	REF:	AC 2					

25. Redundancy means storing the same fact in more than one place.

2	The rows in	the tables are called	
4.	THETOWSHI	the tables are carred	

ANS: records

PTS: 1 REF: AC 3

3. A(n) _____ contains a specific piece of information within a record.

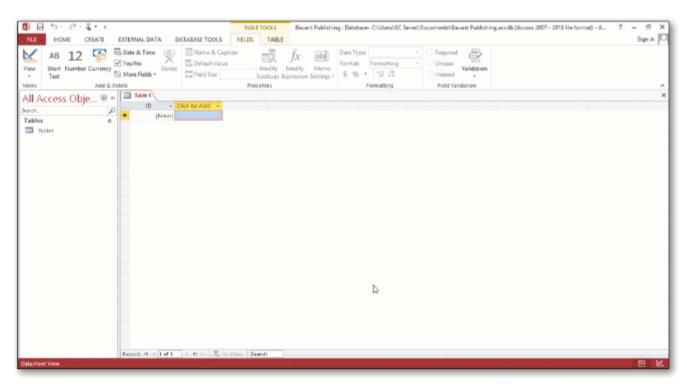
ANS: field

PTS: 1 REF: AC 3

4. A unique identifier also is called a(n)

ANS: primary key

PTS: 1 REF: AC 3



5. In the accompanying figure, the ______ Pane contains a list of all the objects in the database.

ANS: Navigation

PTS: 1 REF: AC 7

6. In the accompanying figure, the words Datasheet View at the lower left of the screen appear on the

ANS: status bar

	PTS: 1 REF: AC 7
7.	In the accompanying figure, the entire area that displays on the screen is called the work area.
	ANS: Access
	PTS: 1 REF: AC 7
8.	In the accompanying figure, for the open objects appear at the top of the work area.
	ANS: object tabs
	PTS: 1 REF: AC 7
9.	In the accompanying figure, the database name, Bavant Publishing appears on the
	ANS: title bar
	PTS: 1 REF: AC 7
10.	In the accompanying figure, the buttons at the bottom-right edge of the screen are buttons, which you use to change the view that is currently displayed.
	ANS: View
	PTS: 1 REF: AC 7
11.	The data type in Access is referred to as Money in SQL Server.
	ANS: Currency
	PTS: 1 REF: AC 9
12.	The Short Text data type replaces the data type in previous editions of Access.
	ANS: Text
	PTS: 1 REF: AC 9
13.	view has more functionality for creating a table than Datasheet view.
	ANS: Design
	PTS: 1 REF: AC 10
14.	To define an additional field in Datasheet view, tap or click the column heading, select the data type, and then type the field name.

	ANS:	Click to Add		
	PTS:	1	REF:	AC 14
15.				sting fields, press and hold or right-click the column heading for the field d, and then tap or click on the shortcut menu.
	ANS:	Insert Field		
	PTS:	1	REF:	AC 15-AC 16
16.		y encourages ung the electrices, and related		contribute to computing, which involves umed and environmental waste generated when using computers, mobile ogies.
	ANS:	green		
	PTS:	1	REF:	AC 29
17.	A hard paper.			is information that exists on a physical medium such as
	ANS:	printout		
	PTS:	1	REF:	AC 29
18.	databa		ref	ers to the process of determining the tables and fields that make up the
	ANS:	Database des	ign	
		1		AC 58
19.	The de	etermination of	f databa	se requirements is part of a process known as
	ANS:	systems analy	/sis	
	PTS:	1	REF:	AC 58
20.	Desig	gning to omit _		will help to produce good and valid database designs.
	ANS:	redundancy		
	PTS:	1	REF:	AC 63
MAT	CHING	G		
		fy the letter of utoNumber	the choi	ice that best matches the phrase or definition. f. Currency

g. Metadata

b. Layout view

c. DBDL

d. Report view

h. Print Preview

i. Short Text

i. status bar

e. Long Text

- 1. Field can store a variable amount of text or combinations of text and numbers where the total number of characters may exceed 255.
- 2. Presents information about the database object, the progress of current tasks, and the status of certain commands and keys.
- 3. Field can contain any characters and the total numbers of characters cannot exceed 255.
- 4. Field can contain only monetary data.
- 5. Field can store a unique sequential number that Access assigns to the record.
- 6. A commonly accepted shorthand representation for showing the structure of a relational database.
- 7. View that shows a report as it will appear when printed.
- 8. View that shows a report on the screen and allows changes to the report.
- 9. View that shows a report on the screen and does not allow changes to the report.
- 10. Can include such information as the file's author, title, or subject.

	1.	ANS:	E	PTS:	1	REF:	AC 9
	2.	ANS:	J	PTS:	1	REF:	AC 8
	3.	ANS:	I	PTS:	1	REF:	AC 9
	4.	ANS:	F	PTS:	1	REF:	AC 9
	5.	ANS:	A	PTS:	1	REF:	AC 9
	6.	ANS:	C	PTS:	1	REF:	AC 58
	7.	ANS:	H	PTS:	1	REF:	AC 50
	8.	ANS:	В	PTS:	1	REF:	AC 50
	9.	ANS:	D	PTS:	1	REF:	AC 50
1	0.	ANS:	G	PTS:	1	REF:	AC 54

ESSAY

1. Discuss the difference between the way Access saves a record and the way Excel saves a row in a worksheet.

ANS:

In Access, as soon as you move to another record, the record is saved. No separate save step exists. In Excel, data entered into rows is not saved until the entire worksheet is saved.

PTS: 1 REF: AC 22 TOP: Critical Thinking

Customer Number	Customer Name	Street	 Book Rep Number	Last Name	First Name
ASU37	Applewood State University	300 University Ave.	 42	Perez	Melina
BCJ21	Brodkin Junior College	4806 Park Dr.	 42	Perez	Melina
CSD25	Cowpens ISD	829 Wooster Ave.	 53	Chin	Robert
CSU10	Camellia State University	725 Camellia St.	 53	Chin	Robert
DCC34	Dartt Community College	3827 Burgess Dr.	 65	Rogers	Tracy

2. In the accompanying figure, book rep names appear more than once in the table. Storing this data on multiple records is an example of redundancy which can cause several problems.

What are these problems? What is the solution to the problem?

ANS:

Redundancy causes the following problems:

- 1. Wasted storage space. The same name is stored more than once. It should be stored only once.
- 2. More complex database updates. If the same name is stored more than once and the individual's name changes, then the name would need to be changed in several different places.
- 3. A possibility of inconsistent data. There is nothing to prohibit a name being changed on one record and not on another.

The solution to the problem is to place the redundant data in a separate table.

PTS: 1 REF: AC 63 TOP: Critical Thinking

3. When you create a database, you should follow some general guidelines for database design. What are these nine guidelines?

ANS:

The nine guidelines are:

- 1. Identify the tables that will be included in the database.
- 2. Determine the primary keys for each of the tables.
- 3. Determine the additional fields that should be included in each of the tables.
- 4. Determine relationships between the tables.
- 5. Determine data types for the fields in the tables.
- 6. Determine additional properties for fields.
- 7. Identify and remove any unwanted redundancy.
- 8. Determine a storage location for the database.
- 9. Determine the best method for distributing the database objects.

PTS: 1 REF: AC 64 TOP: Critical Thinking

CASE

Critical Thinking Questions Case 1-1

Joe has been asked to create a Special Projects database for his company. The database is to track employees and the special projects to which the employees may be assigned. A special project can have between 2 and 5 employees assigned to it. He has determined that he needs the following tables:

Employee (Social Security Number, Last Name, First Name, Street Address, City, State, Postal Code, Hourly Pay Rate, Project Code)

Project (Project Code, Project Name, Total Hours, Completion Date)

1. Which field in the Employee table should be the primary key and why?

ANS:

Social Security Number should be the primary key because the values in the field will be unique for each record.

PTS: 1 REF: AC 60 TOP: Critical Thinking

2. Which field in the Project table should be the primary key and why?

ANS

Project Code should be the primary key because you can assign unique values to the field.

PTS: 1 REF: AC 60 TOP: Critical Thinking

Critical Thinking Questions

Case 1-2

Now that Joe has created the tables and determined the primary and foreign keys, he needs to determine the data types for the fields in each table.

3. What data type should Joe use for the Completion Date field?

ANS:

Joe should use the Date & Time data type because dates will be stored in the field.

PTS: 1 REF: AC 9 TOP: Critical Thinking

4. What data type should Joe use for the Social Security Number field? Why?

ANS:

Joe should use the Short Text data type. Even though the field contains numbers, the field will not be used for arithmetic operations.

PTS: 1 REF: AC 9 TOP: Critical Thinking

Excel Chapter 1 — Creating a Worksheet and a Chart

MULTIPLE CHOICE

1.	An	Excel allow	s data t	o be summarize		
	a.					document
	b.	workflow			d.	presentation
	AN	S: A	PTS:	1	REF:	EX 2
2.			s reque	sting the works	sheet sh	ould supply their requirements in a document.
		blank				requirements
	b.	test issues			d.	certified
	AN	S: C	PTS:	1	REF:	EX 3
3.						to make sure you
	a.	apply font format	tting	_	c.	insert a chart
	b.	understand what	is requi	red	d.	enter the data
	AN	S: B	PTS:	1	REF:	EX 3
4.		enter data in a cel	l, you n	nust first select		
		row				column
	b.	worksheet			d.	cell
	AN	S: D	PTS:	1	REF:	EX 6
5.		is/are used to pl	ace wo	rksheet, colum	n. and r	ow titles on a worksheet.
-		Color				Links
	b.	Text				Tabs
	AN	S: B	PTS:	1	REF:	EX 6
6.	Clic	cking the bo	x comp	letes an entry.		
		Cancel	1	•	c.	Enter
	b.	Formula			d.	Tab
	AN	S: C	PTS:	1	REF:	EX 8
7.	The	e is a blinkin	g vertic	al line that ind	icates v	where the next typed character will appear.
	a.	scroll box			c.	insertion point
	b.	sheet tab			d.	split bar
	AN	S: C	PTS:	1	REF:	EX 9
8.				ind the scenes,	fixing o	common typing or spelling mistakes when you
		nplete a text entry	•		_	AutoForment
		AutoComplete AutoCorrect				AutoFormat AutoTyping
	AN	S: B	PTS:	1	REF:	EX 9

9.		tes the adjacent cell to the right. UP ARROW DOWN ARROW
	ANS: A PTS: 1 REF:	EX 10
10.	b. centered d.	justified right-aligned EX 11
11.		
	ANS: D PTS: 1 REF:	EX 12
12.	The range of cells receiving copied content is call a. fill c. b. range d. ANS: D PTS: 1 REF:	location paste
	HOME INSET PACE LAYOUT PORMILES DATA PETERS WITW	55 + * 1 00 Conditional Format on Cell transf Delete Format
13.	A is a series of two or more adjacent cells in shown in the accompanying figure. a. range	5
	ANS: A PTS: 1 REF:	EX 14
14.	You can enter the correct range in a function by ty separated by a a. semi-colon (;) c. b. colon (:) d.	period (.)
	ANS: B PTS: 1 REF:	EX 14

15.	The range of cells reca. receiver cell b. final cell	ceiving t	he content of co	c.	receiving range destination area
	ANS: D	PTS:	1 F	REF:	EX 15
16.	A reference is a a. revised b. relative	n adjusto	ed cell reference	c.	copied and pasted formula. recycled retained
	ANS: B	PTS:	1 F	REF:	EX 16
17.	The is the small active cell.	black so	quare located in	the lo	ower-right corner of the heavy border around the
	a. selection handleb. sizing handle				fill handle copy handle
	ANS: C	PTS:	1 F	REF:	EX 16
18.	The button allow destination area with			er you	want to copy the values from the source area to the
	a. Copy Optionsb. Replace Options				Formatting Options Auto Fill Options
	ANS: D	PTS:	1 F	REF:	EX 17
19.	The preceding a a. quotation mark ('b. colon (:)		a alerts Excel th	c.	are entering a formula or function and not text. plus (+) equal sign (=)
	ANS: D	PTS:	1 F	REF:	EX 20
20.	You a workshee understand.	et to emp	hasize certain e	ntries	and make the worksheet easier to read and
	a. saveb. print				format clear
	ANS: C	PTS:	1 F	REF:	EX 22
21.	You can apply the Bo a. ALT+B b. CTRL+B	old font s	style by pressing	c.	keyboard shortcut keys. SHIFT+B TAB+B
	ANS: B	PTS:	1 F	REF:	EX 26
22.	Combining two or me	ore selec	ted cells into on	e cell c.	
	b. mixing				spanning
	ANS: A	PTS:	1 F	REF:	EX 29
23.	Which of the following				
	a. (HOME tab Styleb. (STYLES tab H				(HOME tab Format group) (FORMAT tab Styles group)

	ANS: A	PTS:	1	REF:	EX 30
24.	What effect does the a. Converts alphabe b. Displays cell con c. Performs tax calc d. Copies the number	etic char tents wi culations	acters to numb ith two decimal s	ers l places	nave on the selected cells? s that align vertically
	ANS: B	PTS:	1	REF:	EX 32
25.	What effect does the a. Converts decimal b. Converts decimal c. Displays cell con d. Allows for substi	ls to cor ls to cor tents wi	nmas within a nmas within m ith two decimal	cell erged o l places	
	ANS: C	PTS:	1	REF:	EX 33
26.	Pressing the key a. CTRL+HOME b. CTRL+END	yboard s	shortcut key(s)	c.	cell A1. HOME END
	ANS: A	PTS:	1	REF:	EX 36
27.	How many chart type a. 5 b. 10 ANS: B	es does I PTS:		d.	29 50 EX 37
28.	a. explodedb. outer			c. d.	ed to as a(n) pie chart. offset rasterized
	ANS: A	PTS:	1	REF:	EX 41
29.	The date you change a. automatically upo b. baseline		an example of	c.	property. standard indexed
	ANS: A	PTS:	1	REF:	EX 44
30.	properties are as a. Automatic b. Hidden	ssociate	d with all Micr	c.	Office files and include author, title, and subject Replacement Standard
	ANS: D	PTS:	1	REF:	EX 44
31.	You use to view a. Adobe Reader b. Backstage View	v an XP	S file.		Microsoft PowerView XPS Viewer
	ANS: D	PTS:	1	REF:	EX 45

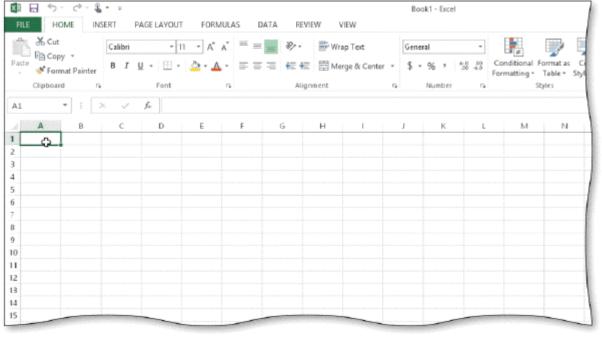
32.	The area on the calculation on the riga. AutoFormat b. AutoComplete			c.	ands as well as the result of the associated AutoFunction AutoCalculate
	ANS: D	PTS:	1		EX 49
33.	Which of the follow a. INSERT b. ENTER	ng keys	toggles between	c.	rt mode and Overtype mode? TAB ALT
	ANS: A	PTS:	1	REF:	EX 50
34.	To erase an entire era. ALT b. ESC	try in a	cell and then re	c.	he data from the beginning, press the key. CTRL TAB
	ANS: B	PTS:	1	REF:	EX 50
35.	Which of the follow a. HOME b. ENTER	ing keys	s moves the inse	c.	oint to the beginning of data in a cell? INSERT TAB
	ANS: A	PTS:	1	REF:	EX 51
36.	Which of the follows a. HOME b. DELETE	ng keys	s moves the inso	c.	oint to the end of data in a cell? END BACKSPACE
	ANS: C	PTS:	1	REF:	EX 51
37.	The button allo a. Undo b. Cell Style	ws you	to erase recent	c.	tries. Bold Increase Decimal
	ANS: A	PTS:	1	REF:	EX 51
38.	Excel remembers the a. 25 b. 50	e last	actions you	c.	ompleted. 75 100
	ANS: D	PTS:	1	REF:	EX 51
39.	Press to select a. F1 b. CTRL+A	the entii	e worksheet.		ALT+A F4
	ANS: B	PTS:	1	REF:	EX 53
40.				c.	tap or click on the ribbon to open the tab to display the Account gallery, and tap or click EXIT FILE

TRUI	TRUE/FALSE									
1.	A requirements document includes a needs statement, source of data, summary of calculations, and any other special requirements for a worksheet.									
	ANS: T	PTS:	1	REF:	EX 3					
2.	Worksheet titles and	subtitle	es should be as	wordy a	as possible.					
	ANS: F	PTS:	1	REF:	EX 6					
3.	A thin red border ind	icates t	he active cell.							
	ANS: F	PTS:	1	REF:	EX 7					
4.	Both the Cancel box	and the	Enter box appo	ear on t	he formula bar when you begin typing in a cell.					
	ANS: T	PTS:	1	REF:	EX 7					
5.	When you tap or clic next cell in the same			nplete a	n entry in a cell, the active cell moves down to the					
	ANS: F	PTS:	1	REF:	EX 8					
6.	The AutoCorrect fear	ture can	automatically	capital	ize the first letter in the names of days.					
	ANS: T	PTS:	1	REF:	EX 9					
7.	When text is longer t				scel displays the overflow characters in adjacent atain no data.					
	ANS: T	PTS:	1	REF:	EX 8					
8.	Excel recognizes the	followi	ing as text: 401	AX21,	921-231, 619 321, 883XTY.					
	ANS: T	PTS:	1	REF:	EX 11					
9.	When entering dollar zeros.	values	in cells, you al	so mus	t type the dollar sign (\$), commas, and any trailing					
	ANS: F	PTS:	1	REF:	EX 12					
10.	A single point is about	ut 1/32	of one inch in h	neight.						
	ANS: F	PTS:	1	REF:	EX 23					
11.	Excel can display cha	aracters	in only three fo	ont col	ors: black, red, and blue.					
	ANS: F	PTS:	1	REF:	EX 23					

ANS: D PTS: 1 REF: EX 53

12.	. A character with a point size of 10 is about 10/72 of one inch in height.							
	ANS: T	PTS:	1	REF:	EX 23			
13.	Modifying the colum of data in the cells in			ne last	because other formatting changes may affect the size			
	ANS: T	PTS:	1	REF:	EX 23			
14.	Live preview is avail	lable on	a touch screen	ı .				
	ANS: F	PTS:	1	REF:	EX 24			
15.	You can turn off the group).	Bold fo	ormatting for se	lected t	ext by clicking the Roman button (Home tab Font			
	ANS: F	PTS:	1	REF:	EX 26			
16.	A given range containentries are called the			nines the	e size of slices in a corresponding pie chart; these			
	ANS: F	PTS:	1	REF:	EX 38			
17.	To add a pie chart, fi Chart button (INSER			e charte	d and then tap or click the Insert Pie or Doughnut			
	ANS: T	PTS:	1	REF:	EX 38			
18.		en pres		-	cells containing the numbers for a calculation you lick the AutoCalculate area to display the Customize			
	ANS: F	PTS:	1	REF:	EX 48			
19.					ell, tap or click the Cancel box in the formula bar or en reenter the data from the beginning.			
	ANS: T	PTS:	1	REF:	EX 50			
20.	With Excel in Edit n	node, yo	ou can edit cell	content	s directly in the cell.			
	ANS: T	PTS:	1	REF:	EX 50			
21.	You can press the Rin-cell editing.	IGHT A	RROW or LEI	FT ARR	ROW keys to position the insertion point during			
	ANS: T	PTS:	1	REF:	EX 51			
22.	The Microsoft Office you have the Excel 2				rovides an opportunity for you to obtain proof that vers.			

	ANS: T	PTS: 1	REF:	EX 52		
23.	To clear the entire w	vorksheet, tap	o or click the Clea	r All button or	the worksheet.	
	ANS: F	PTS: 1	REF:	EX 52		
24.	You can clear cell c menu.	ontents and f	formatting by tapp	oing or clicking	Clear Contents	s on the Clear button
	ANS: T	PTS: 1	REF:	EX 52		
25.	You should press th	e SPACEBA	R to clear a cell.			
	ANS: F	PTS: 1	REF:	EX 52		
COM	PLETION					
1.	A(n)	co	onveys a visual re	presentation of	data.	
	ANS: chart					
	PTS: 1	REF: EX	2			
2.	Carefulaccurate, easy to rea	ıd, flexible, a	can reduce your nd useful.	effort significa	antly and result	in a worksheet that is
	ANS: planning					
	PTS: 1	REF: EX	4			
3.	The easiest way to s and then click.	elect a cell is	s to move the bloc	k		_ pointer to the cell
	ANS: plus sign					
	PTS: 1	REF: EX	6			
4.	Worksheetcontain information	that helps to	typically con group the data in	tain descriptive the worksheet	e information ab	pout items in rows or
	ANS: columns					
	PTS: 1	REF: EX	6			
5.	The active cell refer	ence appears	in the		on the left side	of the formula bar.
	ANS: Name box					
	PTS: 1	REF: EX	6			



	12 13 14 15
6.	A cell is selected, or, when a heavy border surrounds the cell, as shown in the accompanying figure.
	ANS: active
	PTS: 1 REF: EX 6
7.	As you type, Excel displays the entry (and the Cancel box and Enter box) in the
	ANS: formula bar
	PTS: 1 REF: EX 7
8.	corrects two initial capital letters by changing the second letter to lowercase.
	ANS: AutoCorrect
	PTS: 1 REF: EX 9
9.	If the next entry you want to make is in an adjacent cell, use the keys to complete the entry in the current cell and make the adjacent cell the active cell.
	ANS: ARROW
	PTS: 1 REF: EX 12
10.	Excel's function, which adds all of the numbers in a range of cells, provides a convenient means to calculate a total.

	ANS: S	UM				
	PTS: 1		REF:	EX 14		
11.	You can often-use	click theed functions.		b	utton arrow (HOM	E tab Editing group) to view a list of
	ANS: S	um				
	PTS: 1		REF:	EX 15		
12.	The auto	matically adj	usted c	ell reference in a	pasted formula is	called a(n)
	ANS: re	elative referer	nce			
	PTS: 1		REF:	EX 16		
13.	Thethe source	ce area to the	destina	_ button allows y tion area with or	ou to choose wheth without formatting	ner you want to copy the values from g.
	ANS: A	uto Fill Option	ons			
	PTS: 1		REF:	EX 17		
14.			ind	icates how chara	cters are emphasize	ed.
	ANS: F	ont style				
	PTS: 1		REF:	EX 23		
15.	The defa	ult font for a	new w	orkbook is		11-point regular black.
	ANS: C	alibri				
	PTS: 1		REF:	EX 23		
16.			cel	ls involves creat	ng a single cell by	combining two or more selected cells.
	ANS: M	1erging				
	PTS: 1		REF:	EX 29		
17.	Like an a time.	area chart, a(r	າ)		chart often is u	sed to illustrate changes in data over
	ANS: li	ne				
	PTS: 1		REF:	EX 37		
18.	You can want to c		r doubl	e-click the		_tab of the worksheet whose name you

	ANS:	sheet						
	PTS:	1	REF:	EX 42				
19.			inv	volves reduc	ing the ele	ectricity consu	ımed and	environmental waste
	genera	nted when usin	g comp	uters, mobile	e devices,	and related te	chnologi	es.
	ANS:	Green compu	iting					
	PTS:	1	REF:	EX 45				
20.	While to and	typing in a ce including the	ll, you c incorrec	an press the et character y	you just ty	ped.	_ key to	erase all the characters back
	ANS:	BACKSPAC	E					
	PTS:	1	REF:	EX 50				
MOD	IFIED	TRUE/FALS	E					
1	I		4	: 11	:6		:14	1:-4
1.	ın a w	orksheet, <u>colu</u>	mns typ	icany contai	n informa	tion that is sir	niiar to a	HSt.
	ANS:	F, rows						
	PTS:	1	REF:	EX 6	TOP:	Critical Thir	nking	
2.	_	roup of adjaces			ith B4 and	ending with	B8, writt	en as B4:B8, is called a(n)
	ANS:	T			PTS:	1	REF:	EX 14
	TOP:	Critical Thin	king					
3.	The o ₁	pposite of mer	ging cel	ls is <u>splitting</u>	g a merged	cell		
	ANS:	T			PTS:	1	REF:	EX 30
	TOP:	Critical Thin	king					
4.		<u>op</u> status bar c Calculate area.					e in the s	elected range in the
	ANS:	F, Maximize						
	PTS:	1	REF:	EX 48	TOP:	Critical Thir	nking	
5.	If you	accidentally u	ndo an	action, you c	can use the	Redo button	to redo i	t.
	A NIC.	Т			ртс.	1	DEE.	EV 51
	ANS: TOP:	Critical Thin	king		PTS:	1	KĽF:	EX 51

MULTIPLE RESPONSE

Modified Multiple Choice

1.	 You can insert a function in a cell by a. tapping or clicking the Sum button arrow (HOME tab Editing group) b. tapping or clicking the Insert Function button in the formula bar c. typing + and one or more letters and then selecting the function name from a list d. typing = and one or more letters and then selecting the function name from a list 								
	AN	NS: A, B, D	PTS:	1	REF:	EX 15			
2.	a.	e characters that E font style	Excel dis	splays on the so	c.	e a specific size color			
	AN	NS: A, B, C, D	PTS:	1	REF:	EX 23			
3.		is an electronic XPS TIF	image	format, sometii	c.	ed a fixed format. BMP PDF			
	AN	NS: A, D	PTS:	1	REF:	EX 45			
4.	a. b.	is information hard copy column	n that e		c. d.	dium such as paper. validation printout EX 45			
5.	a. b. c.	press F4 press ALT+F4 press and hold th shortcut menu	ne Excel	app button on	the task	se all open workbooks and exit Excel, cbar and then tap 'Close all windows' on the and then click 'Close all windows' on the			
	AN	NS: B, C, D	PTS:	1	REF:	EX 53			
λT	СНІ	ING							

MA

Identify the letter of the choice that best matches the phrase or definition.

a. ALT+PAGE DOWN

f. END

b. ARROW

g. INSERT

c. CTRL+HOME

h. SHIFT+RIGHT ARROW

d. HOME

i. BACKSPACE

e. CTRL+F

SPACEBAR j.

1. Selects the cell at the beginning of the row that contains the active cell.

2. Displays the Find dialog box.

- 3. Selects the cell one worksheet window to the right.
- 4. Selects the adjacent cell in the direction of the arrow on the key.
- 5. Highlights one or more adjacent characters to the right.
- 6. Should not be used to clear a cell.
- 7. Deletes characters to the left of the insertion point.
- 8. Selects cell A1.
- 9. Toggles between Insert and Overtype mode.
- 10. Moves the insertion point to the end of data in a cell.

1.	ANS:	D	PTS:	1	REF:	EX 36
2.	ANS:	E	PTS:	1	REF:	EX 36
3.	ANS:	A	PTS:	1	REF:	EX 36
4.	ANS:	В	PTS:	1	REF:	EX 36
5.	ANS:	H	PTS:	1	REF:	EX 51
6.	ANS:	J	PTS:	1	REF:	EX 52
7.	ANS:	I	PTS:	1	REF:	EX 51
8.	ANS:	C	PTS:	1	REF:	EX 36
9.	ANS:	G	PTS:	1	REF:	EX 50
10.	ANS:	F	PTS:	1	REF:	EX 51

ESSAY

1. List and briefly describe six chart types from which you can choose in Excel. Mention how you select the appropriate type of chart.

ANS:

Excel includes 10 chart types from which you can choose, including column, line, pie, bar, area, X Y (scatter), stock, surface, bubble, and radar. The type of chart you choose depends on the type of data that you have, how much data you have, and the message you want to convey.

A line chart often is used to illustrate changes in data over time. Pie charts show the contribution of each piece of data to the whole, or total, of the data. Area charts, like line charts, illustrate changes over time, but often are used to compare more than one set of data, and the area below the lines is filled in with a different color for each set of data. An X Y (scatter) chart is used much like a line chart, but each piece of data is represented by a dot and is not connected with a line. A stock chart provides a number of methods commonly used in the financial industry to show stock market data. A surface chart compares data from three columns and/or rows in a three-dimensional manner. A bubble chart is much like an X Y (scatter) chart, but a third set of data results indicates how large each individual dot, or bubble, is on the chart. A radar chart can compare several sets of data in a manner that resembles a radar screen, with each set of data represented by a different color. A column or cylinder chart is a good way to compare values side by side. A pie chart can go even further in comparing values across categories by showing each pie piece in comparison with the others.

PTS: 1 REF: EX 37 TOP: Critical Thinking

2. Discuss document properties. Include definitions of these terms: *standard properties* and *automatically updated properties*. Be sure to give at least two reasons why document properties are valuable.

ANS:

Excel helps you organize and identify your files by using document properties, which are the details about a file such as the project author, title, and subject. For example, a class name or document topic can describe the file's purpose or content

Document properties are valuable for a variety of reasons:

- (1) Users can save time locating a particular file because they can view a file's document properties without opening the workbook.
- (2) By creating consistent properties for files having similar content, users can better organize their workbooks.
- (3) Some organizations require Excel users to add document properties so that other employees can view details about these files.

The more common document properties are standard and automatically updated properties. Standard properties are associated with all Microsoft Office files and include author, title, and subject. Automatically updated properties include file system properties, such as the date you create or change a file, and statistics, such as the file size.

PTS: 1 REF: EX 44 TOP: Critical Thinking

3. Discuss how to correct errors after entering data into a cell using in-cell editing.

ANS:

If the entry in the cell is long and the errors are minor, using Edit mode may be a better choice than retyping the cell entry. Double-tap or double-click the cell containing the error to switch Excel to Edit mode. In Edit mode, Excel displays the active cell entry in the formula bar and a flashing insertion point in the active cell.

With Excel in Edit mode, you can edit the contents directly in the cell — a procedure called in-cell editing. Make changes using in-cell editing, as indicated below.

- (1) To insert new characters between two characters, place the insertion point between the two characters and begin typing. Excel inserts the new characters at the location of the insertion point.
- (2) To delete a character in the cell, move the insertion point to the left of the character you want to delete and then press the DELETE key or place the insertion point to the right of the character you want to delete and then press the BACKSPACE key. You also can drag to select the character or adjacent characters you want to delete and then press the DELETE key or CTRL+X, or tap or click the Cut button (HOME tab | Clipboard group).
- (3) When you are finished editing an entry, tap or click the Enter box or press the ENTER key.

PTS: 1 REF: EX 50 TOP: Critical Thinking

CASE

Critical Thinking Questions Case 1-1

Perry has recently expanded his business and hired two employees. As a result of this expansion, he is considering carefully how to establish policies and procedures for creating workbooks.

1. Perry decides that before either of his employees creates a new workbook he must give them a _____.

		requirements of USB flash drive		ent		c. d.	file name table of keyboard shortcuts
	ANS:						
	PTS:	1	REF:	EX 3	TOP:	Cr	itical Thinking
2.	Perry	also decides tha	at he sh	ould approve _	of	any	proposed worksheet.
		the font and fo	ont size				a sketch the title and subtitle text
	ANS:						
	PTS:	1	REF:	EX 4	TOP:	Cr	itical Thinking
	Critic Case 1	al Thinking Q 1-2	uestion	S			
				ccel 2013. As sh her save time a			application, she is beginning to see that Excel e productive.
3.		of the following spelled or mist			be mo	re p	roductive by automatically reducing the number
	a.	AutoComplete AutoCalculate	e	orus :			AutoCorrect Auto Fill
	ANS: C						
	PTS:	1	REF:	EX 9	TOP:	Cr	itical Thinking
4.		of the following of the following and identify			Anita	be 1	more productive by helping her more easily
	a. b.	Shortcut menu Document pro				c. d.	Contextual tabs Enhanced ScreenTips
	ANS:						
	PTS:	1	REF:	EX 44	TOP:	Cr	itical Thinking

Outlook Chapter 1 — Managing Email Messages with Outlook

MULTIPLE CHOICE

1.	Email is the transmis a. STMP b. network	sion of	messages and t	c.	ween computers or smart devices over a(n) ISP Web app
	ANS: B	PTS:	1	REF:	OUT 2
2.	An email account is a a. ISP b. email service pro		ronic mailbox y	c.	eive from an email client email address
	ANS: B	PTS:	1	REF:	OUT 2
3.	An email is an a. address b. client	app that	t allows you to	c.	se, send, receive, store, and delete email messages. account service provider
	ANS: B	PTS:	1	REF:	OUT 2
4.	could set up an a. Your employer b. A slide transition		ccount for you	c.	A Smart Guide Windows Explorer
	ANS: A	PTS:	1	REF:	OUT 2-OUT 3
5.	When you have an era. message b. profile	mail acc	count, you also	c.	record address
	ANS: D	PTS:	1	REF:	OUT 3
6.	The first time you start information that Outlands a. Auto Account Seb. Quick Steps	look nee		receive c.	ter, the feature guides you to provide e email messages. domain name Navigation Bar
	ANS: A	PTS:	1	REF:	OUT 4
7.	The last part of an ena. user b. profile	nail add	ress is the		program domain
	ANS: D	PTS:	1	REF:	OUT 5
8.	The is the part of a. user name b. icon	of an en	nail address tha	c.	fies a specific user. profile domain
	ANS: A	PTS:	1	REF:	OUT 5

9. Microsoft Outlook uses a special file format called a ____ to save your email files, calendar entries, and contacts.

a. Sensitivity level

c. data file

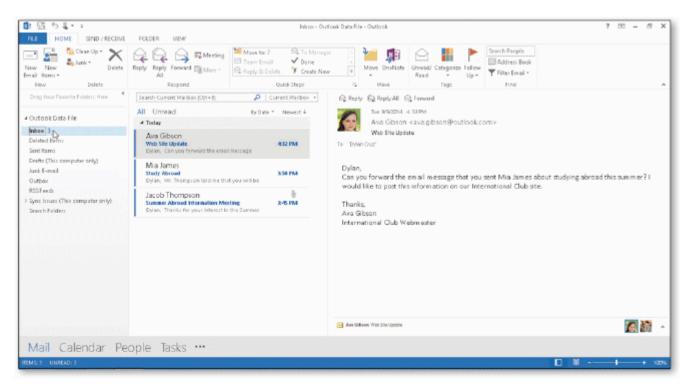
b. mailbox

d. personal storage table

ANS: D

PTS: 1

REF: OUT 8



10.	As shown in the acco a. ribbon b. title bar	mpanyi	ng figure, the _	c.	ntains the Inbox. Navigation Pane File tab
	ANS: C	PTS:	1	REF:	OUT 9
11.	As shown in the acco a. mail folder pane b. Navigation Pane	mpanyi	ng figure, the _	c.	ntains the message list. message pane Reading Pane
	ANS: C	PTS:	1	REF:	OUT 9
12.	Clicking the FILE tab a. the mail folder pa b. Backstage view		own in the acco		ing figure, will open the message pane the ribbon
	ANS: B	PTS:	1	REF:	OUT 9

13. As shown in the accompanying figure, the ____ is a banner displayed at the top of an email message that indicates whether an email message has been replied to or forwarded.

a. title bar

c. InfoBar

b. ribbon

d. Reading Pane

ANS: C

PTS: 1

REF: OUT 9

14.	A message selected in a. Mail folder panels. Inbox		essage lis	c.	in the, as shown in the accompanying figure. Reading Pane title bar
	ANS: C	PTS:	1	REF:	OUT 9
15.	As shown in the accordance a. one b. two	ompany	ing figure	c.	ion bar contains buttons. three four
	ANS: D	PTS:	1	REF:	OUT 9
16.	Connector displays f				cesses information that the Outlook Social
	a. People Paneb. Navigation Pane				message pane Reading Pane
	ANS: A	PTS:	1	REF:	OUT 9
17.	Tap or click the Opti a. Mail Options b. Outlook Options		in the Bac	c.	to display the dialog box. Navigation Options File Options
	ANS: B	PTS:	1	REF:	OUT 10
18.	a. Sensitivity levelb. Internet Service	Provide	er	c. d.	treat the contents of the message. Personal Folders File Information Wizard
	ANS: A	PTS:	1	REF:	OUT 10
19.	The information in the message.	ne	routes a r	nessage to its	s recipients and identifies the subject of the
	a. message headerb. profile				message area domain
	ANS: A	PTS:	1	REF:	OUT 12
20.	The is where you a. message header b. greeting line	ou type	an email 1	c.	message area subject line
	ANS: C	PTS:	1	REF:	OUT 12
21.	The states the ra. signature line b. greeting line			c. d.	subject line closing line
	ANS: C	PTS:	I	KEF:	OUT 12
22.	A identifies the job title and phone ma. signature line			_	nd may contain additional information, such as a subject line

	b. greeting line		d.	closing line
	ANS: A	PTS:	1 REF:	OUT 12
23.	is the default for a. Plain Text b. STMP	ormat for	c.	e. Rich Text HTML
	ANS: D	PTS:	1 REF:	OUT 12
24.	The computer at your a. Internet service prob. email service pro	orovider	c.	andles outgoing email messages is called the outgoing service provider outgoing email server
	ANS: D	PTS:	1 REF:	OUT 16
25.	Many outgoing email a. HTML b. ISP	l servers	c.	rules for communicating with other computers. POP SMTP
	ANS: D	PTS:	1 REF:	OUT 16
26.	A is a device that a. router b. server	at forwar	c.	format protocol
	ANS: A	PTS:	1 REF:	OUT 16
27.	Some incoming emains a. POP3 b. DNS ANS: A		c. d.	ISP SMTP
28.	is a communica a. ISP b. HTML	ations pro		mail. SMTP POP
	ANS: D	PTS:		OUT 16
29.	The lists the cora. message list b. Navigation Pane	ntents of	c.	Reading Pane message pane
	ANS: D	PTS:	1 REF:	OUT 18
30.	The list of messages a. reading list b. message list ANS: B	displayed	c. d.	subject list subject line
31.	A is informational reading copy b. hard copy	n present	c.	lium, such as paper. message list hyperlink copy

	ANS: B	PTS:	1	REF:	OUT 18
32.	A(n) is a banno message has been re a. Navigation Bar				nail message that indicates whether an email Attachment Preview
	b. InfoBar				subject line
	ANS: B	PTS:	1	REF:	OUT 20
33.		line mea	ns the flagged		not in Outlook's main dictionary.
	a. red b. green				blue purple
	ANS: A	PTS:	1		OUT 32
34.	A wavy under	ine indi	cates the text n	nay be i	ncorrect grammatically.
	a. redb. green				blue purple
	ANS: B	PTS:	1		OUT 32
25					tain a contextual spelling error such as the misuse of
33.	homophones.	ille illai	cates the text h		-
	a. redb. green				blue purple
	ANS: C	PTS:	1		OUT 32
36.	The folder is tl	ne defau	It location for	all save	d messages.
	a. Draftsb. Documents				Messages Downloads
	ANS: A	PTS:	1		OUT 34
37	The default importan	nce leve	l for all new m	essages	is importance
57.	a. low	nee neve	1 101 all 110 W 111	c.	normal
	b. high			d.	urgent
	ANS: C	PTS:	1	REF:	OUT 38
38.	One way to organize a. attachments	e your O	utlook items is		
	a. attachmentsb. profiles				folders protocols
	ANS: C	PTS:	1	REF:	OUT 41
39.	A folder is the	location	of a documen	it to be i	noved or copied.
	a. sourceb. start				target personal
	ANS: A	PTS:	1		OUT 43
40					
40.	A(n) folder is to a. end	ine locat	non where you		target

	ANS: B	PTS:	1	REF:	OUT 43					
MUL	MULTIPLE RESPONSE									
	Modified Multiple (Choice								
1.	An email's message ha. the email address b. the subject line				the message area a signature line					
	ANS: A, B	PTS:	1	REF:	OUT 12					
2.	The message area cora. a greeting line or b. the message text	salutat	ion	d.						
	ANS: A, B, D	PTS:	1	REF:	OUT 12					
3.	You can use aa a. comma b. semicolon	it the en	nd of the greeting	c.	colon period					
	ANS: A, C	PTS:	1	REF:	OUT 12					
4.	Outlook messages ca a. JPEG format b. HTML format	n use th	ne	c. d.	Plain Text format Rich Text Format					
	ANS: B, C, D	PTS:	1	REF:	OUT 12					
5.	document or Web site	_ in an e e.	email message o		page that, when clicked, directs you to another					
	a. wordb. phrase			c. d.	symbol picture					
	ANS: A, B, C, D	PTS:	1	REF:	OUT 18					
TRUI	E/FALSE									
1.	Outlook creates emai	l accou	nts for its users							
	ANS: F	PTS:	1	REF:	OUT 2					
2.	Email is a convenient	t way to	send informat	ion to n	nultiple people simultaneously.					
	ANS: T	PTS:	1	REF:	OUT 3					
3.	An email message is	typicall	y organized int	o three	areas.					
	ANS: F	PTS:	1	REF:	OUT 5					

d. personal

b. destination

dylan.cruz@outlook.com user name domain name

4.	As shown in the accompanying figure, an @ symbol separates the user name from the domain name in an email address.							
	ANS: T	PTS:	1	REF: OUT 5				
5.	Once Outlook's Navi	gation]	Bar settings are	configured, it is not possible to change them.				

REF: OUT 6

REF: OUT 8

6.	A personal storage table saves your email files, calendar entries, and contacts.

7.	Outlook configures language settings to match your personal storage table.
----	--

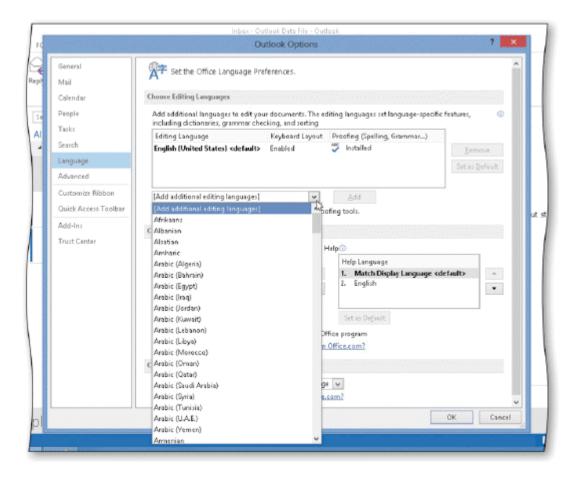
ANS: F PTS: 1 REF: OUT 9

PTS: 1

PTS: 1

ANS: F

ANS: T



8. As shown the accompanying figure, you can set Outlook's default language by selecting the name of the language and then tapping or clicking the Set as Default button.

ANS: T

PTS: 1

REF: OUT 10

9. As shown in the accompanying figure, you can tap or click Edit in the Outlook Options dialog box to display the Language options.

ANS: F

PTS: 1

REF: OUT 10

10. Changing the Sensitivity setting in the Outlook Options dialog box changes the default Sensitivity level of all messages created afterward.

ANS: T

PTS: 1

REF: OUT 10

11. Junk emails are low-importance emails sent by friends.

ANS: F

PTS: 1

REF: OUT 18

12. To preview an attached file created in an Office 2013 application, you do not need to have that application installed on your computer.

ANS: F

PTS: 1

REF: OUT 20

13.	To help protect your a certain file type.	computer, Outlook do	oes not a	illow you to received files as attachments if they are
	ANS: T	PTS: 1	REF:	OUT 20
14.	A printed copy of an	n email should not be c	ounted	on as a backup.
	ANS: F	PTS: 1	REF:	OUT 22
15.	When a message is f	forwarded, the original	messag	te text is included in the message window.
	ANS: T	PTS: 1	REF:	OUT 28
16.	You should receive 1	permission from the se	ender be	fore forwarding a message.
	ANS: T	PTS: 1	REF:	OUT 28
17.	When you reply to a message.	message, you send the	e messaş	ge to someone other than the person who sent the
	ANS: F	PTS: 1	REF:	OUT 28
18.	Outlook offers three	message formats: HT	ML, Pla	in Text, and Rich Text.
	ANS: T	PTS: 1	REF:	OUT 31
19.	HTML-formatted me	essages cannot contain	n viruses	s.
	ANS: F	PTS: 1	REF:	OUT 31
20.	Outlook flags only v	words that are misspell	ed.	
	ANS: F	PTS: 1	REF:	OUT 32
21.	A word flagged by (Outlook using a wavy ı	underlin	e is a misspelled word.
	ANS: F	PTS: 1	REF:	OUT 32
22.	Many email users pr their response.	refer to reply to a mess	age witl	nout including the original email address along with
	ANS: T	PTS: 1	REF:	OUT 32
23.	You typically attach	a file to an email mess	sage to p	provide additional information to a recipient.
	ANS: T	PTS: 1	REF:	OUT 37
24.	A message sent with	high importance displ	lays a re	ed dot in the message header.
	ANS: F	PTS: 1	REF:	OUT 38
25.	Quick Steps allows	you to customize email	l actions	s that you use most often.

1.	An em	ail address is	divided	into <u>two</u> parts:	a user r	name and a dor	nain nar	me.	
	ANS:	T			PTS:	1	REF:	OUT 5	
2.	An em	ail address co	ntains a	n exclamation	point to	separate the us	ser name	e from the domain name.	
	ANS:	F, at symbol							
	PTS:	1	REF:	OUT 5					
3.	The Re	eading Pane di	splays t	the content of	a messag	ge without requ	iiring yo	ou to open the message.	
	ANS:	T			PTS:	1	REF:	OUT 9	
4.	The message pane displays the list of files into which messages are organized.								
	ANS:	F, Navigation	Pane						
	PTS:	1	REF:	OUT 9					
5.	RTF st	apports <u>fewer</u>	formats	than HTML c	r Plain T	Γext, as well as	hyperli	nks.	
	ANS:	F, more							
	PTS:	1	REF:	OUT 31					
COM	PLETI	ON							
1.	Email	is short for			_mail.				
	ANS:	electronic							
	PTS:	1	REF:	OUT 2					
2.	A(n) _ delete	email message	es.	client is an	app that	allows you to	compos	e, send, receive, store, and	
	ANS:	email							
	PTS:	1	REF:	OUT 2					

ANS: T PTS: 1 REF: OUT 44

3.	A(n)provider.	account is an electronic mailbox that you receive from an email service
	ANS: email	
	PTS: 1 REF	F: OUT 2
4.	A(n) messages.	is an organization that provides servers for routing and storing email
	ANS: email service provi	der
	PTS: 1 REI	F: OUT 2
5.	The first part of an email a	address contains a(n)
	ANS: user name	
	PTS: 1 REI	F: OUT 5
6.	Email messages are stored	in a(n) file, also known as a .pst file.
	ANS: personal storage ta	ble
	PTS: 1 REF	F: OUT 8
7.	Tap or click the 'Default S	ensitivity level' arrow to display a list of
	ANS: Sensitivity levels	
	PTS: 1 REF	F: OUT 12
8.	A(n)	signals an end to an email message using words such as "Thank you" or
	ANS: closing	
	PTS: 1 REF	F: OUT 12
9.	When you send someone a email server at your ISP.	an email address, it travels across the Internet to the
	ANS: outgoing	
	PTS: 1 REF	F: OUT 16
10.	The computer handling incorrect.	coming email messages is known as the email
	ANS: incoming	

	PTS:	1	REF:	OUT 16	
11.	Unsoli	cited email me	ssages	are known as	or junk mail.
	ANS:	spam			
	PTS:	1	REF:	OUT 18	
12.	A(n) _ directs	you to another	r docun	_ is a word, phrase, soment or website.	symbol, or picture that, when tapped or clicked,
	ANS:	hyperlink			
	PTS:	1	REF:	OUT 18	
13.	Thean ema	il message.		_ feature in Outlook a	allows you to preview an attachment you receive in
	ANS:	Attachment Pr	review		
	PTS:	1	REF:	OUT 20	
14.	A(n) _			_ is an additional cop	by of a file or message that you store for safekeeping.
	ANS:	backup			
	PTS:	1	REF:	OUT 22	
15.	size, aı	nd color.	ref	ers to changing the ap	ppearance of text in a document such as the font, font
	ANS:	Formatting			
	PTS:	1	REF:	OUT 31	
16.				whether the recipient's as the messa	s server is set up to block messages formatted as age format.
	ANS:	Plain Text			
	PTS:	1	REF:	OUT 31	
17.		you have a me	_		ention, you can send the message with a(n)
	ANS:	high importan	ce		
	PTS:	1	REF:	OUT 38	
18.	The			_ level of a message in	ndicates to the recipient the priority level of an email

ANS: importance

PTS: 1 REF: OUT 38

19. Outlook provides a basic set of ______, which are containers that store Outlook items of a specific type.

ANS: folders

PTS: 1 REF: OUT 41

20. A(n) folder is the location of a document or message to be copied or moved.

ANS: source

PTS: 1 REF: OUT 43

MATCHING

Identify the letter of the choice that best matches the phrase or definition.

a. message text f. message header

b. attachmentc. message paned. POP3

d. backup i. Drafts folder

e. personal storage table j. SMTP

- 1. A data file that stores a user's Outlook items.
- 2. The default location for all saved messages.
- 3. A file sent along with an email message.
- 4. Routes an email message and identifies the purpose or contents of the message.
- 5. Informs the recipient or requests information.
- 6. Communications protocol used by many outgoing email servers.
- 7. Communications protocol used to retrieve incoming email messages.
- 8. Lists the contents of a selected folder.
- 9. An additional copy of a file or message.
- 10. Unsolicited email messages.

1.	ANS:	E	PTS:	1	REF:	OUT 8
2.	ANS:	I	PTS:	1	REF:	OUT 34
3.	ANS:	В	PTS:	1	REF:	OUT 18
4.	ANS:	F	PTS:	1	REF:	OUT 12
5.	ANS:	A	PTS:	1	REF:	OUT 12
6.	ANS:	J	PTS:	1	REF:	OUT 16
7	ΔNS .	Н	$PTS \cdot$	1	REF	OUT 16

7. ANS: H PTS: 1 REF: OUT 16 8. ANS: C PTS: 1 REF: OUT 18

9. ANS: D PTS: 1 REF: OUT 22 10. ANS: G PTS: 1 REF: OUT 18 1. Describe the structure of a typical email message, including the two main areas of the message and the components of each of those areas.

ANS:

An email message typically is organized into two areas: the message header and the message area.

The message header contains:

- the email address of the recipient(s), the primary person or persons to whom you are sending the message:
- an optional courtesy copy or carbon copy (cc), which includes one or more additional recipients;
- the subject line, which states the purpose for the message.

The message area consists of:

- a greeting line or salutation that sets the tone of the message and can be formal or informal, depending on the nature of the message;
- the message text, which informs the recipient or summarizes or requests information;
- an optional closing that signals an end to the message using courtesy words such as Thank you or Regards;
- a signature that identifies the sender and may contain additional information, such as a job title and phone number(s). In a signature, the name usually is provided on one line followed by other information listed on separate lines.

PTS: 1 REF: OUT 12 TOP: Critical Thinking

2. Describe how email messages travel from sender to receiver. Include the names of the types of computers that are involved in the process, as well as the communications protocols that are typically employed.

ANS:

When you send someone an email message, it travels across the Internet to the computer at your email service provider that handles outgoing email messages. This computer, called the outgoing email server, examines the email address on your message, selects the best route for sending the message across the Internet, and then sends the email message. Many outgoing email servers use SMTP (Simple Mail Transfer Protocol), which is a communications protocol, or set of rules for communicating with other computers. An email program such as Outlook contacts the outgoing email server and then transfers the email message(s) in its Outbox to that server. If the email program cannot contact the outgoing email server, the email message(s) remains in the Outbox until the program can connect to the server.

As an email message travels across the Internet, routers direct the email message to a computer at your recipient's email service provider that handles incoming email messages. A router is a device that forwards data on a network. The computer handling incoming email messages, called the incoming email server, stores the email message(s) until your recipient uses an email program such as Outlook to retrieve the email message(s). Some email servers use POP3, the latest version of Post Office Protocol (POP), a communications protocol for incoming email.

PTS: 1 REF: OUT 16 TOP: Critical Thinking

3. Describe each of the three message formats offered by Outlook.

ANS:

Outlook offers three message formats: HTML, Plain Text, and Rich Text.

- HTML format is the default format for new messages in Outlook. HTML lets you include pictures and basic formatting, such as text formatting, numbering, bullets, and alignment. HTML is the recommended format for Internet mail because the more popular email programs use it.
- Plain Text format is recognized by all email programs and is the most likely format to be allowed through a company's virus-filtering program. Plain Text does not support basic formatting, such as bold, italic, colored fonts, or other text formatting. It also does not support pictures displayed directly in the message.
- Rich Text Format (RTF) is a Microsoft format that only the latest versions of Microsoft Exchange and Outlook recognize. RTF supports more formats than HTML or Plain Text; it also supports hyperlinks. A hyperlink can be text, a picture, or other object that is displayed in an email message.

PTS: 1 REF: OUT 31 TOP: Critical Thinking

CASE

Critical Thinking Questions Case 1-1

Your friend Frank has just received an email message that a colleague sent to all of the members of Frank's department. Frank is new to Outlook, so he asks for help in processing the message.

1. Frank wants to send a quick acknowledgment to his colleague, informing her that he received the message. However, he does not want the other recipients to see his acknowledgement. Which Outlook response option should he use?

a. Acknowledge	c. Reply All
b. Reply	d. Forward

ANS:

В

PTS: 1 REF: OUT 28 TOP: Critical Thinking

2. Frank also wants to forward the message to his son. However, he has tried forwarding messages to him in the past, and his son has not received them. You suggest that the messages may be getting blocked by an antivirus program. Is there anything that Frank can do to prevent this?

a. Yes, he can change the message format to Plain Text.
b. Yes, he can change the message format to Rich Text.
c. Yes, he can change the message format to HTML.
d. No. Frank's son must make changes on his computer to allow the message to be received.

ANS:

Α

PTS: 1 REF: OUT 31 TOP: Critical Thinking

Critical Thinking Questions Case 1-2

Your colleague Diane wants to take advantage of Outlook's spelling and grammar-checking capabilities, and she turns to you for help.

3. Diane notices a blue wavy underline in her email message. What does this indicate about the underlined text?

a. It is not in Outlook's main dictionary.	c. It may contain a contextual spelling error.
b. It may be incorrect grammatically.	d. It may be a proper name.

ANS:

 \mathbf{C}

PTS: 1

REF: OUT 32

TOP: Critical Thinking

4. A name of one of Diane's colleagues is flagged as a misspelling, and she would like to prevent this from happening. What steps should she take?

a. left-click the name, and click AutoCorrect on the shortcut menu	
,	
b. right-click the name, and click AutoCorrect on the shortcut menu	
c. left-click the name, and click Ignore on the shortcut menu	
d. right-click the name, and click Ignore on the shortcut menu	

ANS:

D

PTS: 1 REF: OUT 33 TOP: Critical Thinking